TSHWANE STRENGTHENING PROJECT, GAUTENG PROVINCE

CONSTRUCTION & OPERATION ENVIRONMENTAL MANAGEMENT PLAN (EMP) FOR THE TSHWANE STRENGTHENING PROJECT: APOLLO-VERWOERDBURG

PRINCIPLES OF ENVIRONMENTAL MANAGEMENT SUPPORTED BY AREA SPECIFIC GUIDELINES

Submitted as part of the Final EIA Report

April 2010

Prepared for Eskom Holdings Ltd Eskom Transmission PO Box 1091 Johannesburg 2000

Prepared by Savannah Environmental (Pty) Ltd PO Box 148 Sunninghill 2157





PROJECT DETAILS

DEAT Reference No. Title	:	12/12/20/1470 Environmental Impact Assessment Process Environmental Management Plan: Proposed Tshwane Strengthening Project Phase 1, Gauteng Province
Authors	:	Savannah Environmental (Pty) Ltd Zama Dlamini Jo-Anne Thomas
Specialists	:	Bathusi Environmental Consulting Endangered Wildlife Trust (EWT) Julius Pistorius MetroGIS MasterQ Research Agricultural Research Council: Institute for Soil, Climate and Water (ARC: ISCW)
Client	:	Eskom Holdings Limited (Eskom Transmission Division)
Report Status	:	Draft EMP submitted as part of the Final Environmental Impact Assessment Report for authority review and decision

When used as a reference this report should be cited as: Savannah Environmental (2010) Environmental Management Plan: Proposed Tshwane Strengthening Project Phase 1 (Apollo-Verwoerdburg) in the Gauteng Province, for Eskom Holdings Limited

COPYRIGHT RESERVED

This technical report has been produced by Savannah Environmental (Pty) Ltd for Eskom Holdings Limited. No part of the report may be copied, reproduced or used in any manner without written permission from Eskom Holdings Limited or Savannah Environmental (Pty) Ltd.

DEFINITIONS AND TERMINOLOGY

Alternatives: Alternatives are different means of meeting the general purpose and need of a proposed activity. Alternatives may include location or site alternatives, activity alternatives, process or technology alternatives, temporal alternatives or the 'do nothing' alternative.

Cumulative impacts: Impacts that result from the incremental impact of the proposed activity on a common resource when added to the impacts of other past, present or reasonably foreseeable future activities (e.g. discharges of nutrients and heated water to a river that combine to cause algal bloom and subsequent loss of dissolved oxygen that is greater than the additive impacts of each pollutant). Cumulative impacts can occur from the collective impacts of individual minor actions over a period of time and can include both direct and indirect impacts.

Direct impacts: Impacts that are caused directly by the activity and generally occur at the same time and at the place of the activity (e.g. noise generated by blasting operations on the site of the activity). These impacts are usually associated with the construction, operation or maintenance of an activity and are generally obvious and quantifiable.

Do nothing alternative: The 'do nothing' alternative is the option of not undertaking the proposed activity or any of its alternatives. The 'do nothing' alternative also provides the baseline against which the impacts of other alternatives should be compared.

Endangered species: Taxa in danger of extinction and whose survival is unlikely if the causal factors continue operating. Included here are taxa whose numbers of individuals have been reduced to a critical level or whose habitats have been so drastically reduced that they are deemed to be in immediate danger of extinction.

Environment: the surroundings within which humans exist and that are made up of:

- i. the land, water and atmosphere of the earth;
- ii. micro-organisms, plant and animal life;
- iii. any part or combination of (i) and (ii) and the interrelationships among and between them; and
- iv. the physical, chemical, aesthetic and cultural properties and conditions of the foregoing that influence human health and well-being.

Environmental Impact: An action or series of actions that have an effect on the environment.

Environmental impact assessment: Environmental Impact Assessment (EIA), as defined in the NEMA EIA Regulations and in relation to an application to which scoping must be applied, means the process of collecting, organising, analysing, interpreting and communicating information that is relevant to the consideration of that application.

Environmental management: Ensuring that environmental concerns are included in all stages of development, so that development is sustainable and does not exceed the carrying capacity of the environment.

Environmental management plan: An operational plan that organises and co-ordinates mitigation, rehabilitation and monitoring measures in order to guide the implementation of a proposal and its ongoing maintenance after implementation.

Heritage Resources: That which is inherited and forms part of the National Estate (Historical places, objects, fossils as defined by the National Heritage Resources Act of 2000).

Indirect impacts: Indirect or induced changes that may occur as a result of the activity (e.g. the reduction of water in a stream that supply water to a reservoir that supply water to the activity). These types of impacts include all the potential impacts that do not manifest immediately when the activity is undertaken or which occur at a different place as a result of the activity.

Interested and Affected Party: Individuals or groups concerned with or affected by an activity and its consequences. These include the authorities, local communities, investors, work force, consumers, environmental interest groups and the general public.

Insufficiently known species: Taxa that are suspected but not definitely known to belong to any of the above categories, because of the lack of information (Note, most of South African literature has used the term "Uncertain (U) for this category).

Rare species: Taxa with small world populations that are not at present Endangered or Vulnerable, but are at risk as some unexpected threat could easily cause a critical decline. These taxa are usually localised within restricted geographical areas or habitats or are thinly scattered over a more extensive range. This category was termed Critically Rare by Hall and Veldhuis (1985) to distinguish it from the more generally used word "rare".

Red data species: Species listed in terms of the International Union for Conservation of Nature and Natural Resources (IUCN) Red List of Threatened Species, and/or in terms of the South African Red Data list. In terms of the South African Red Data list, species are classified as being extinct, endangered, vulnerable, rare, indeterminate, insufficiently known or not threatened (see other definitions within this glossary).

Significant impact: An impact that by its magnitude, duration, intensity or probability of occurrence may have a notable effect on one or more aspects of the environment.

TABLE OF CONTENTS

PAGE
CHAPTER 1: OVERVIEW OF THE PROJECT1
1.1. Project Construction Phase <u>5</u> 5
1.1.1. Construction Camps <u>5</u> 5
1.1.2. Construction Process for Transmission Lines
1.1.3. Construction Process for the Substation
1.1.4. Potential Environmental Impacts Associated with the Construction Phase 66
1.2. Project Operation Phase <u>7</u> 7
1.2.1. Servitude Maintenance Responsibilities <u>7</u> 7
1.2.2. Potential Environmental Impacts Associated with the Operation and
Maintenance Phases <u>88</u>
CHAPTER 2: PURPOSE & OBJECTIVES OF THE EMP <u>13</u> 13
CHAPTER 3: STRUCTURE OF THIS EMP
3.1. Project Team
3.2. Legislation and Guidelines that have informed the preparation of this EMP <u>17</u> 17
CHAPTER 4: MANAGEMENT PLAN FOR THE TSHWANE STRENGHTENING PROJECT:
PLANNING & DESIGN
4.1. Goal for Planning and Design
4.2. Objectives for Planning and Design
OBJECTIVE: To ensure that the design of the project responds to the identified
environmental constraints and opportunities
OBJECTIVE: To ensure adequate regard has been taken of landowner / stakeholder
concerns and that these are appropriately addressed
CHAPTER 5: MANAGEMENT PLAN FOR THE TSHWANE STRENGTHENING PROJECT:
CONSTRUCTION <u>24</u> 24 5.1. Overall Goal for Construction24 24
 5.1. Overall Goal for Construction<u>24</u>24 5.2. Project Responsibilities and Reporting Structure during the Construction Phase
5.2. Project Responsibilities and Reporting Structure during the construction Phase
5.2.1. Project Manager/Site Manager <u>2525</u>
5.2.1. Project Manager/Site Manager 5.2.2. Environmental Control Officer
5.2.3. Contractor
 5.3. Environmental Monitoring
OBJECTIVE: Environmentally sensitive location of construction equipment camps
along the power line servitude and at the substation site
OBJECTIVE: Securing of the site
OBJECTIVE: To ensure landowner / stakeholder concerns are adequately addressed
OBJECTIVE: Protection of avifauna <u>33</u> 33
OBJECTIVE: Protection of sensitive areas, vegetation and faunal habitats <u>3636</u>
OBJECTIVE: Protection of sites of heritage value

OBJECTIVE: Appropriate management of topsoil	<u>0</u> 40
OBJECTIVE: Erosion and sediment control	<u>1</u> 41
OBJECTIVE: Appropriate Handling and Storage of Equipment and Materials4	<u>3</u> 43
OBJECTIVE: Appropriate Access and Traffic Management	<u>5</u> 45
OBJECTIVE: Minimisation of visual impacts associated with construction40	<u>9</u> 49
OBJECTIVE: Appropriate handling and management of waste	<u>0</u> 50
OBJECTIVE: Ensure disciplined conduct of on-site contractors and workers5	<u>353</u>
OBJECTIVE: To ensure all construction activities/practices/procedures are	
undertaken with the appropriate level of environmental awareness to	
minimise environmental risk, in line with the specifications of the EMP \dots 54	
CHAPTER 6: MANAGEMENT PLAN FOR THE TSHWANE STRENGTHENING PROJE	
REHABILITATION OF DISTURBED AREAS	
6.1. Overall Goal for the Rehabilitation of Disturbed Areas	
OBJECTIVE: To ensure rehabilitation of disturbed areas following the execution of	
the works, such that residual environmental impacts are remediated or	
	656
curtailed	
CHAPTER 7: MANAGEMENT PLAN FOR THE TSHWANE STRENGTHENING PROJE	ECT:
CHAPTER 7: MANAGEMENT PLAN FOR THE TSHWANE STRENGTHENING PROJE OPERATION AND MAINTENANCE	= ECT: <u>959</u>
CHAPTER 7: MANAGEMENT PLAN FOR THE TSHWANE STRENGTHENING PROJE OPERATION AND MAINTENANCE	- ECT: <u>959</u> 9 <u>59</u>
CHAPTER 7: MANAGEMENT PLAN FOR THE TSHWANE STRENGTHENING PROJECTION AND MAINTENANCE 0PERATION AND MAINTENANCE 50 7.1. Overall Goal for Operation 50 7.2. Roles and Responsibilities for Operation and Maintenance 50	ECT: <u>9</u> 59 <u>9</u> 59 <u>9</u> 59
CHAPTER 7: MANAGEMENT PLAN FOR THE TSHWANE STRENGTHENING PROJE OPERATION AND MAINTENANCE 7.1. Overall Goal for Operation 50 7.2. Roles and Responsibilities for Operation and Maintenance 50 7.2.1. Eskom Environmental Advisor	- ECT: <u>9</u> 59 <u>9</u> 59 <u>9</u> 59 <u>9</u> 59
CHAPTER 7: MANAGEMENT PLAN FOR THE TSHWANE STRENGTHENING PROJECTION AND MAINTENANCE 0PERATION AND MAINTENANCE 7.1. Overall Goal for Operation 50 7.2. Roles and Responsibilities for Operation and Maintenance 7.2.1. Eskom Environmental Advisor 7.3. Objectives for Operation and Maintenance	- ECT: <u>9</u> 59 <u>9</u> 59 <u>9</u> 59 <u>9</u> 59 <u>9</u> 59
CHAPTER 7: MANAGEMENT PLAN FOR THE TSHWANE STRENGTHENING PROJECTIVE: Protection of avifauna OPERATION AND MAINTENANCE 7.1. Overall Goal for Operation 7.2. Roles and Responsibilities for Operation and Maintenance 7.2.1. Eskom Environmental Advisor 7.3. Objectives for Operation and Maintenance 5.4 0BJECTIVE: Protection of avifauna	- ECT: <u>9</u> 59 <u>9</u> 59 <u>9</u> 59 <u>9</u> 59 <u>9</u> 59
CHAPTER 7: MANAGEMENT PLAN FOR THE TSHWANE STRENGTHENING PROJECTIVE: Protection of vegetation and faunal habitats OPERATION AND MAINTENANCE 50 7.1. Overall Goal for Operation 50 7.2. Roles and Responsibilities for Operation and Maintenance 50 7.2.1. Eskom Environmental Advisor 50 7.3. Objectives for Operation and Maintenance 50 OBJECTIVE: Protection of avifauna 50 OBJECTIVE: Protection of vegetation and faunal habitats 60	- ECT: <u>9</u> 59 <u>9</u> 59 <u>9</u> 59 <u>9</u> 59 <u>9</u> 59 <u>9</u> 59 <u>9</u> 59 <u>9</u> 59 <u>1</u> 61
CHAPTER 7: MANAGEMENT PLAN FOR THE TSHWANE STRENGTHENING PROJECTIVE: Protection of vegetation and Maintenance. 50 OPERATION AND MAINTENANCE 50 7.1. Overall Goal for Operation 50 7.2. Roles and Responsibilities for Operation and Maintenance. 50 7.2.1. Eskom Environmental Advisor. 50 7.3. Objectives for Operation and Maintenance. 50 OBJECTIVE: Protection of avifauna 50 OBJECTIVE: Protection of vegetation and faunal habitats. 60 OBJECTIVE: Appropriate handling and management of hazardous substances and 61	- 259 259 259 259 259 259 259 259 259 259 259 259 259 259 259 259 259 259 259 259 259 259 259 259 259 259 259 259 259 259 259 259 259 259 259 259 259 259 259 259 259 259 259 259 259 259 259 259 259 259 259 259 259 259 259 259 259 259 259 259 259 259 259 259 259 259 259 259 259 259 259 259 259 259 259 259 161
CHAPTER 7: MANAGEMENT PLAN FOR THE TSHWANE STRENGTHENING PROJECTIVE: Protection of vegetation and Maintenance 59 OPERATION AND MAINTENANCE 59 7.1. Overall Goal for Operation 59 7.2. Roles and Responsibilities for Operation and Maintenance 59 7.2.1. Eskom Environmental Advisor 59 7.3. Objectives for Operation and Maintenance 59 OBJECTIVE: Protection of avifauna 59 OBJECTIVE: Protection of vegetation and faunal habitats 60 OBJECTIVE: Appropriate handling and management of hazardous substances and waste at the substation site 60	- 259 259 259 259 259 259 259 259 259 259 259 259 259 259 259 259 259 259 259 259 259 259 259 259 259 259 259 259 259 259 259 259 259 259 259 259 259 259 259 259 259 259 259 259 259 259 259 259 259 259 259 259 259 259 259 259 259 259 259 259 259 259 259 259 259 259 259 259 259 259 259 259 259 259 259 259 161
CHAPTER 7: MANAGEMENT PLAN FOR THE TSHWANE STRENGTHENING PROJE OPERATION AND MAINTENANCE 50 7.1. Overall Goal for Operation 50 7.2. Roles and Responsibilities for Operation and Maintenance 50 7.2.1. Eskom Environmental Advisor 50 7.3. Objectives for Operation and Maintenance 50 OBJECTIVE: Protection of avifauna 50 OBJECTIVE: Protection of vegetation and faunal habitats 60 OBJECTIVE: Appropriate handling and management of hazardous substances and waste at the substation site 60 OBJECTIVE: To ensure adequate regard is taken of landowner / stakeholder 60	259 259 259 259 259 259 259 259 259 259
CHAPTER 7: MANAGEMENT PLAN FOR THE TSHWANE STRENGTHENING PROJECTIVE: Protection of vegetation and Maintenance 59 OPERATION AND MAINTENANCE 59 7.1. Overall Goal for Operation 59 7.2. Roles and Responsibilities for Operation and Maintenance 59 7.2.1. Eskom Environmental Advisor 59 7.3. Objectives for Operation and Maintenance 59 OBJECTIVE: Protection of avifauna 59 OBJECTIVE: Protection of vegetation and faunal habitats 60 OBJECTIVE: Appropriate handling and management of hazardous substances and waste at the substation site 60	$\begin{array}{c} - \\ \mathbf{ECT:} \\ \underline{959} \\ \underline{161} \\ \underline{363} \\ \underline{363} \\ \underline{565} \end{array}$
CHAPTER 7: MANAGEMENT PLAN FOR THE TSHWANE STRENGTHENING PROJE OPERATION AND MAINTENANCE 59 7.1. Overall Goal for Operation 50 7.2. Roles and Responsibilities for Operation and Maintenance 50 7.2.1. Eskom Environmental Advisor 50 7.3. Objectives for Operation and Maintenance 50 OBJECTIVE: Protection of avifauna 50 OBJECTIVE: Protection of vegetation and faunal habitats 61 OBJECTIVE: Appropriate handling and management of hazardous substances and waste at the substation site 61 OBJECTIVE: To ensure adequate regard is taken of landowner / stakeholder concerns and that these are appropriately addressed 61	259 259 259 259 259 259 259 259 259 259
CHAPTER 7: MANAGEMENT PLAN FOR THE TSHWANE STRENGTHENING PROJE OPERATION AND MAINTENANCE 59 7.1. Overall Goal for Operation 59 7.2. Roles and Responsibilities for Operation and Maintenance 59 7.2.1. Eskom Environmental Advisor 59 7.3. Objectives for Operation and Maintenance 59 OBJECTIVE: Protection of avifauna 59 OBJECTIVE: Protection of vegetation and faunal habitats 60 OBJECTIVE: Appropriate handling and management of hazardous substances and waste at the substation site 60 OBJECTIVE: To ensure adequate regard is taken of landowner / stakeholder concerns and that these are appropriately addressed 64 CHAPTER 8: MANAGEMENT PLAN FOR THE TSHWANE STRENGTHENING PROJECTIVE 64	259 259 259 259 259 259 259 259 259 259

APPENDICES:

Appendix A: Eskom Transmission Draft Environmental Management Plan

Appendix B: Eskom Guidelines for Marking of Power Lines and Placement of Bird Guards

OVERVIEW OF THE PROJECT

CHAPTER 1

Eskom Holdings Limited, as the primary supplier of electricity in South Africa, is currently responding to the growing electricity demand and predicted future demand within South Africa through the establishment of new transmission capacity.

Eskom uses a modelling tool called Integrated Strategic Electricity Planning (ISEP) to plan its future capacity strategy. By analysing usage patterns and growth trends in the economy, and matching these with the performance features of various generation technologies and demand side management options, ISEP identifies the timing, quantity and type (base load or peaking) of new generation capacity options required in the long-term (i.e. over the next 15–20 years).

In order to strengthen the electricity supply within the Pretoria area, Eskom Holdings Limited (Eskom) is proposing the introduction of the Tshwane Strengthening Project Phase 1, which is proposed to include:

- » The extension and upgrade of the existing Verwoerdburg Substation.
- » Construction of 2x 400kV loop in and out lines from the existing Apollo–Pluto transmission line which will feed into the Verwoerdburg Substation, a distance of approximately ~4 km.
- » Construction of the **new Phoebus Substation** adjacent to Hangklip Substation.
- » Construction of Apollo-Dinaledi loop in/out power line into Phoebus substation
- » Construction of a new 400kV transmission power line between the Phoebus Substation and the Kwagga Substation, a distance of ~30 km.
- Associated (infrastructure) works to integrate the new transmission power lines and substation into the Transmission grid (such as access roads, communication tower, etc) and accommodate the new lines at existing substations (such as the construction of new feeder bays within the existing substation sites).

In total, **approximately 36 km of new power line** is proposed as part of the entire Tshwane Strengthening project Phase 1. This Draft EMP only relates to the Apollo-Verwoerdburg component of the Tshwane Strengthening Project Phase 1.

Following a detailed assessment of the broader study area for the proposed extension of the Verwoerdburg substation, the overall EIA recommended that development proceed on the proposed site (refer to figure 1.1). In addition, from a comparative assessment of the turn-in power line corridors undertaken within the EIA process, it was recommended that the power lines be constructed **within alternative corridor 3a** (refer to Figures 1.2).

In addition, the construction of **associated (infrastructure) works** to integrate the new transmission power lines and substation into the Transmission grid (such as access roads, communication tower, etc) and accommodate the new lines at existing substation (such as the construction of new feeder bays within the existing substation site) was recommended.

TSHWANE STRENGTHENING PROJECT PHASE 1 (APOLLO-VERWOERDBURG), GAUTENG PROVINCE: Draft Environmental Management Plan

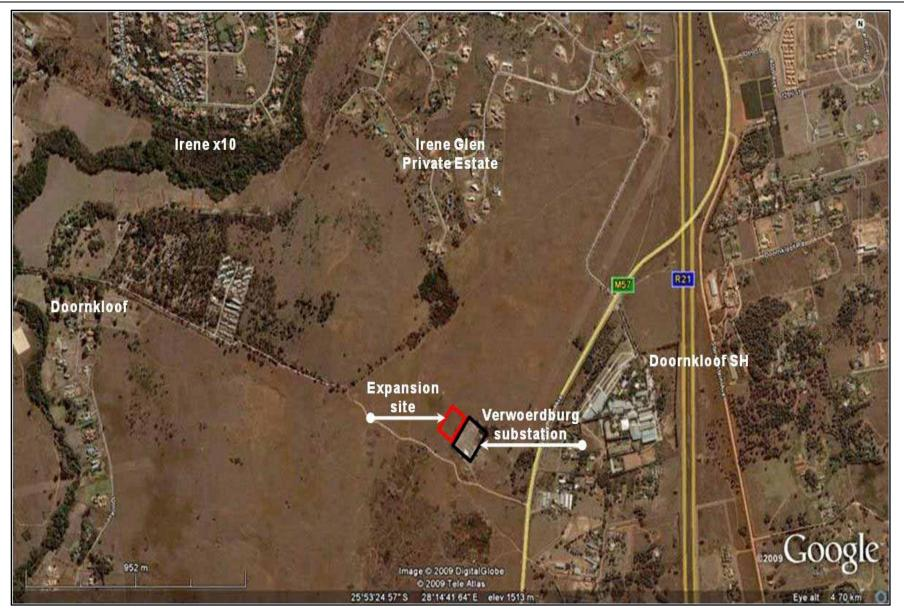


Figure 1.1: Recommended site for the proposed extension of Verwoerdburg substation

TSHWANE STRENGTHENING PROJECT PHASE 1 (APOLLO-VERWOERDBURG), GAUTENG PROVINCE: Draft Environmental Management Plan

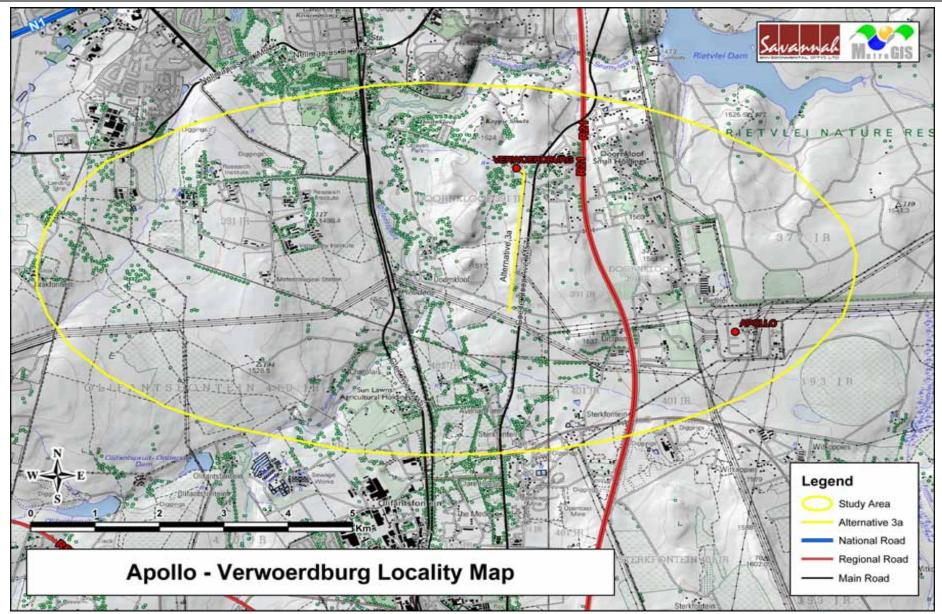


Figure 1.2: Nominated preferred alternative turn-in power line corridor for Apollo-Verwoerdburg of the Tshwane Strengthening Project

1.1. Project Construction Phase

1.1.1. Construction Camps

No employees will reside on the construction site at any time during the construction phase.

The construction of the power line will require the establishment of a construction equipment camp at an appropriate location along the route. The exact siting of this construction equipment camp is required to be negotiated with the relevant landowner, and must take cognisance of any no-go and sensitive areas identified by the EIA studies. The location of this construction equipment camp must be approved by the project Environmental Control Officer (ECO).

1.1.2. Construction Process for Transmission Lines

Transmission lines are constructed in the following simplified sequence:

- **Step 1:** Negotiation of final route with affected landowners
- **Step 2:** Survey of the route (by air), final walk-though by environmental specialists and the compilation of a site-specific Environmental Management Plan (EMP)
- **Step 3:** Determination of the conductor type
- **Step 4**: Selection of best-suited conductor, towers, insulators, foundations
- **Step 5:** Final design of line and placement of towers
- **Step 6:** Issuing of tenders, and award of contract to construction companies
- **Step 7:** Vegetation clearance and construction of access roads (where required)
- **Step 8:** Tower pegging
- **Step 9:** Construction of foundations
- **Step 10:** Assembly and erection of towers on site
- **Step 11:** Stringing of conductors
- **Step 12:** Rehabilitation of disturbed area and protection of erosion sensitive areas
- **Step 13:** Testing and commissioning
- **Step 14:** Continued maintenance

Construction of the power line is required to be undertaken in accordance with the specifications of this Environmental Management Plan (EMP).

Construction of the power lines proposed as part of the Tshwane Strengthening Project Phase 1 (Apollo-Verwoerdburg) will take approximately 12 months to complete. Construction of these lines is anticipated to begin in 2011. Construction crew for the transmission power lines will constitute mainly skilled and semi-skilled workers. Construction camps must be located within the construction area but only in consultation and agreement with the landowner. It is generally preferred that the construction camps be in close proximity to the construction site.

1.1.3. Construction Process for the Substation

The proposed substation would be constructed in the following simplified sequence, and will take approximately 12 months to complete:

- **Step 1:** Survey of the substation site (including a final survey by environmental specialists and the compilation of a site-specific Environmental Management Plan (EMP)
- **Step 2:** Site clearing and levelling
- **Step 3:** Construction of terrace and substation foundation, including the installation of stormwater drainage on the surface to dispose of such stormwater on the terrace
- **Step 4:** Assembly, erection and installation of equipment (including transformers and control building)
- **Step 5:** Connection of conductors to substation infrastructure
- **Step 6:** Rehabilitation of any disturbed areas and protection of erosion sensitive areas.

A number of fences will be installed to secure the substation and the substation site. These fences include a 2.4 m high security fence to enclose all assets, a 1.8 m high fence around the yards, and a 1.2 m high boundary fence on the property-line.

Construction crews for construction of the substation will constitute mainly skilled and semi-skilled workers. No construction workers will reside on site. It is most likely that construction workers will be accommodated within formal housing within villages and small homesteads surrounding the study area. It is expected that construction of the substation would begin in 2011 and would take 1 year to complete.

Construction of the substation is required to be undertaken in accordance with the specifications of this EMP.

1.1.4. Potential Environmental Impacts Associated with the Construction Phase

Potential impacts identified through the EIA process to be associated with the construction of the turn-in transmission power lines and substation extension includes:

- » Impacts on the social environment as a result of influx of construction workers and job seekers, disruption in daily movement patterns and nuisance impacts (such as noise and dust impacts).
- » Impacts on flora and fauna as a result of disturbance and/or loss of any sensitive species and habitats.

- » Visual impacts associated with the construction phase.
- » Impacts on heritage resources within the study area.
- » Avifauna impacts associated with the construction of the project

1.2. Project Operation Phase

The expected lifespan of the proposed transmission power line and substation is expected to be between 35 and 40 years, depending on the maintenance undertaken on the power line and substation structures.

During the life-span of the transmission power line and substation, on-going maintenance is performed. Power line inspections are undertaken on an average of 1 - 2 times per year, depending on the area. During this maintenance period, the line is accessed via the access routes established during the construction phase. During maintenance activities on the substation, components may require replacement in order to significantly extend the lifespan of the substation. Maintenance of the power line and substation is required to be undertaken in accordance with the specifications of this Environmental Management Plan (EMP).

The creation of additional employment opportunities during the operational phase of the power lines and substation will be limited, and will be restricted to skilled maintenance personnel employed by Eskom.

1.2.1. Servitude Maintenance Responsibilities

The management of transmission power line servitudes is dependent on the details and conditions of the agreement between the landowner and Eskom Transmission, and are therefore site-specific. These may, therefore, vary from one location to another. However, it is a common occurrence that there is a dual responsibility for the maintenance of the servitude:

- » Eskom Transmission will be responsible for the tower structures, maintenance of access roads, watercourse crossings, and gates and fences relating to servitude access.
- The landowner will retain responsibility for the maintenance of the land and land use within the servitude (e.g. cropping activities, veld management, etc.).

Exceptions to the above may arise where, for example dual use is made of the access roads and gates or specific land use limitations are set by Eskom Transmission within the servitude which directly affects the landowner (e.g. the planting of tall trees or erection of permanent structures). Maintenance responsibilities are, ultimately, clearly set out in the servitude agreement which is established between the landowner and Eskom Transmission. Once agreed upon, these maintenance agreement conditions must be deemed to form part of this EMP and must be adhered to at all times.

1.2.2. Potential Environmental Impacts Associated with the Operation and Maintenance Phases

Potential impacts identified through the EIA process to be associated with the operation and maintenance phase of the transmission power line and substation include:

- » Impacts on the social environment as a result of influx of maintenance workers, nuisance impacts (such as noise and dust impacts during maintenance activities), impacts on sense of place (as a result of the visual impact associated with the transmission power lines and the substation)
- » Economic and business impacts, impacts on property values associated with the transmission power lines and the substation
- » Impacts on flora and fauna as a result of disturbance of sensitive species and habitats during maintenance activities.
- » Visual impacts associated with the power line and substation on the surrounding areas.
- » Impacts on avifauna as a result of the operation of the power line.

Although some impacts of potential high significance are associated with the transmission lines and substation, there are no environmental fatal flaws that should prevent these proposed lines and substation from being constructed within the nominated preferred corridor and the proposed substation extension site respectively, and the recommended mitigation measures are implemented.

PURPOSE & OBJECTIVES OF THE EMP

CHAPTER 2

An Environmental Management Plan (EMP) provides a link between the impacts predicted and mitigation measures recommended within the EIA report, and the implementation and operational activities of a project. As the construction and maintenance of transmission power lines and substation can have a major impact on the environment, it is imperative that these activities are managed and mitigated so that unnecessary or preventable environmental impacts do not result.

The purpose of the draft EMP is to help ensure continuous improvement of environmental performance, reducing negative impacts and enhance positive effects during the construction and operation of the project. An effective EMP is concerned with both the immediate outcome as well as the long-term impacts of the project.

The draft EMP has the following objectives:

- » To outline mitigation measures, and environmental specifications which are required to be implemented for the planning, construction, rehabilitation and operation/maintenance phases of the project in order to minimise the extent of environmental impacts, and to manage environmental impacts associated with the Tshwane Strengthening Project Phase 1.
- » To identify measures that could optimise beneficial impacts.
- » To ensure that the construction and operation phases do not result in undue or reasonably avoidable adverse environmental impacts, and ensure that any potential environmental benefits are enhanced.
- » To ensure that all environmental management conditions and requirements as stipulated in the Environmental Authorisation (once issued) are implemented throughout the project life-cycle.
- » To ensure that all relevant legislation (including national, provincial and local) is complied with during the construction and operation phases
- » To identify entities who will be responsible for the implementation of the measures and outline functions and responsibilities.
- » To propose mechanisms for monitoring compliance, and preventing long-term or permanent environmental degradation.
- » To facilitate appropriate and proactive response to unforeseen events or changes in project implementation that was not considered in the EIA process.

The draft EMP has been developed as a set of environmental specifications (i.e. principles of environmental management for the Tshwane Strengthening Project Phase 1), which are appropriately contextualised to provide clear guidance in terms of the implementation of these specifications within the study area.

It should be noted that since this EMP is part of the EIA process undertaken for the proposed Tshwane Strengthening Project Phase 1, it is important that this document be read in conjunction with the Final Scoping Report (September 2009) and Draft EIA Report (February 2010). This will contextualise the EMP and enable a thorough understanding of its role and purpose in the integrated environmental process. This draft EMP for construction and operation activities has been compiled in accordance with Section 34 of the EIA Regulations and will be further developed in terms of specific requirements listed in any authorisations issued for the proposed project. This EMP will be further supported by the Eskom Transmission Draft Environmental Management Plan (which has been compiled in fulfilment of ISO 14001 requirements, forms part of the construction and maintenance contracts, and is supplementary to Eskom's TRMSCAAC1 REV 3 – refer to Appendix A), as well as method statements to be detailed by the contractors.

STRUCTURE OF THIS EMP

The first two chapters provide background to the EMP (including objectives and purpose) and the proposed project. The chapters which follow consider the:

- » Planning and design activities
- » Construction activities
- » Operation activities
- » Decommissioning activities

These chapters set out the procedures necessary for Eskom to achieve environmental compliance. For each of the phases for the Tshwane Strengthening Project Phase 1 (Apollo-Verwoerdbug), an over-arching environmental **goal** is stated. In order to meet this goal, a number of **objectives** are listed. The management plan has been structured in table format in order to show the links between the goals for each phase and their associated objectives, activities/risk sources, mitigation actions monitoring requirements and performance indicators. A specific environmental management plan table has been established for each environmental objective. The information provided within the EMP table for each objective is illustrated below:

OBJECTIVE: Description of the objective, which is necessary in order to meet the overall goals; these take into account the findings of the environmental impact assessment specialist studies

Project	List of project components affecting the objective, i.e.:
component/s	» turn- in power line
	» substation extension site area
	» access roads
Potential Impact	Brief description of potential environmental impact if objective is not met
Activity/risk	Description of activities which could impact on achieving the objective
source	
Mitigation:	Description of the target; include quantitative measures and/or dates of
Target/Objective	completion

Mitigation: Action/control	Responsibility	Timeframe		
List specific action(s) required to meet the	Who is responsible	Time periods for		
mitigation target/objective described above.	for the measures	implementation of		
		measures		

Performance	Description of key indicator(s) that track progress/indicate the
Indicator	effectiveness of the management plan.
Monitoring	Mechanisms for monitoring compliance; the key monitoring actions
	required to check whether the objectives are being achieved, taking into
	consideration responsibility, frequency, methods and reporting

The objectives and EMP tables are required to be reviewed and possibly modified whenever changes, such as the following, occur:

- » Planned activities change (i.e. in terms of the alignment of the power line within the approved corridor).
- » Site-specific recommendations are made following the final walk-though survey by environmental specialists.
- » Modification to or addition to environmental objectives and targets.
- » Relevant legal or other requirements are changed or introduced.
- » Significant progress has been made on achieving an objective or target such that it should be re-examined to determine if it is still relevant, should be modified, etc.

3.1. Project Team

This draft EMP was compiled by:

EMP Compilers:	Zama Dlamini	Savannah Environmental		
	Jo-Anne Thomas	Savannah Environmental		
Specialists:	Riaan Robbeson – Biodiversity Bathusi Environmental Consulting specialist			
	Dr. Julius Pistorius - Heritage specialists	Dr Julius Pistorius		
	Luke Strugnell – Avifauna specialist	Endangered Wildlife Trust (EWT)		
	Stephen Townshend – Visual specialist	MetroGIS		
	Garry Paterson - Agricultural specialist	ARC - ISCW		
	Nonka Byker – Social specialist	MasterQ Research		

The Savannah Environmental Team has extensive knowledge and experience in environmental impact assessment and environmental management. They have managed and drafted environmental management plans for other transmission projects for Eskom Holdings Limited throughout South Africa.

3.2. Legislation and Guidelines that have informed the preparation of this EMP

Acts, standards or guidelines which have informed the project process and the scope of issues assessed within the EIA are summarised in the EIA Report (refer to Chapter 3 of the Draft EIA Report). The following environmental legislation is applicable to the proposed project:

- » Constitution of South Africa (Act No. 108 of 1996)
- » National Environmental Management Act (Act No 107 of 1998) NEMA
- » Environment Conservation Act (Act No 73 of 1989)
- » National Forest Act (Act No 30 of 1998)
- » National Water Act (Act No 36 of 1998)
- » National Veld and Forest Fire Act (Act 101 of 1998)
- » National Environmental Management: Biodiversity Act (Act No 10 of 2004)
- » National Environmental Management: Waste Act (Act 59 of 2008)
- » Conservation of Agricultural Resources Act (Act No 43 of 1983)
- » National Heritage Resources Act (Act No 25 of 1999)
- » Hazardous Substances Act (Act No. 15 of 1973)
- » National Road Traffic Act (Act No 93 of 1996)
- » National Environmental Management: Waste Act (Act No. 59 of 2008)

MANAGEMENT PLAN FOR THE TSHWANE STRENGHTENING PROJECT: PLANNING & DESIGN CHAPTER 4

4.1. Goal for Planning and Design

Overall Goal for Planning and Design: Undertake the planning and design phase of the Tshwane Strengthening Project Phase 1 in a way that:

- » Ensures that the design of the project components responds to the identified environmental constraints and opportunities.
- » Ensures that adequate regard has been taken of landowner concerns and that these are appropriately addressed through planning and design (where appropriate and possible).
- » Ensures that the best environmental options are selected for all components of the project.
- » Enables the required construction activities to be undertaken without significant disruption to other land uses in the area.

4.2. Objectives for Planning and Design

In order to meet this goal, the following objectives have been identified, together with necessary actions and monitoring requirements.

OBJECTIVE: To ensure that the design of the project responds to the identified environmental constraints and opportunities

In terms of the conclusions of the specialist investigations undertaken for the proposed Tshwane Strengthening Project Phase 1 (Apollo-Verwoerdburg), the nominated preferred alternatives for the Apollo-Verwoerdburg project component of the Tshwane Strengthening Project Phase 1 is:

- » The extension and upgrade of the existing Verwoerdburg Substation.
- » Construction of 2x 400kV loop-in lines from the existing Apollo–Pluto transmission line which will feed into the Verwoerdburg Substation within corridor 3a, a distance of approximately ~4 km.
- » Associated works to integrate the proposed new substation and transmission power lines into Eskom's electricity Transmission grid.

The following conditions of this recommendation must, however, be met:

- » All mitigation measures detailed within the draft EIA report and the specialist reports must be implemented.
- This draft Environmental Management Plan (EMP) should form part of the contract with the Contractors appointed to construct and maintain the proposed Tshwane Strengthening Project Phase 1 (Apollo-Verwoerdburg), and will be used to ensure compliance with environmental specifications and management measures. The implementation of this EMP for all life cycle phases of the proposed project is considered to be key in achieving the appropriate environmental management standards as detailed for this project.
- » Applications for all other relevant permits required to be obtained by Eskom must be submitted to the relevant regulating authorities. This includes permits for the transporting of all components (abnormal loads) to site.
- The alignment of the power line within alternative 3a (Apollo-Verwoerdburg) must be negotiated and designed after the site-specific walk down during the final EMP phase of the project.
- The turn-in transmission power lines within alternative 3a should, as far as possible, follow the existing lines from the Verwoerdburg substation to consolidate the impact on sense of place.

In addition, once the final turn-in transmission power line route has been negotiated, surveyed and pegged, a walk-through survey must be undertaken by suitably qualified specialists as follows:

» An ecological specialist must conduct a final walkthrough before construction in order to identify and relocate any possible plant species of conservation importance.

Finally, to ensure that social impacts are mitigated during construction and operation it is recommended that the following be implemented and monitored by a Social Engagement Officer:

- » A Local Labour and Workforce Plan;
- » An Influx Management Plan;
- » A Decommissioning and Closure Plan;
- » A Grievances Mechanism for the construction and operational phases; and
- » A Stakeholder Engagement and Education plan for construction and operation.

Project	Project components affecting the objective:			
component/s	» Turn-in power line towers			
	» Substation extension area			
	» access roads			
Potential Impact	» Design fails to respond optimally to the environmental considerations			
	» Power line route and substation design that degrades the environment			
	unnecessarily, particularly with respect to visual aesthetics, loss of			

		indigenous flora, erosion, and impacts on local communities/residents
Activities/risk sources	» »	Alignment of power line and positioning of towers and access roads within the approved power line corridor Positioning of the substation within the approved substation extension footprint
Mitigation: Target/Objective	» »	To ensure that the design of the project components respond to the identified environmental constraints and opportunities To ensure selection of best environmental option for alignment for the power lines and location of the substation

Mitigation: Action/control	Responsibility	Timeframe
Undertake negotiations with affected landowners within the approved power line alternative corridor and agree on landowner-specific conditions for construction and maintenance.	Negotiator	Planning Phase
Undertake a detailed geotechnical survey of the proposed substation site and transmission line tower positions in order to fully understand the soils in terms of founding conditions and erosion potential.	Eskom	Design Phase
Undertake specialist walk-through surveys of each tower footprint and the substation site in terms of ecology aspects.	Specialist consultants	Planning & Design Phase
Consider planning and design level mitigation measures recommended by the specialists following the walk-though survey.	Engineering Design Consultant	Design Phase
Ensure that bird-friendly power line towers and conductor designs are used.	Eskom Distribution design team	Design Phase
Balance technical and financial considerations against environmental constraints and opportunities in finalising the design of key elements (such as the tower design and required servitude width).	Eskom	Tender Design & Design Phase
Tower design should be carefully considered as it could limit negative construction related impacts.	Engineering Design Consultant	Planning & Design Phase
Conditions stipulated by property owners in terms of the construction activities should be implemented and monitored.	Eskom	Duration of contract
A fire management plan as well as an emergency management plan (for fires and possible land invasions) should be developed in conjunction with the City of Tshwane Metropolitan Municipality.	Eskom	Planning & Design Phase
The proposed substation extension should be designed in such a manner as to limit any possible risks of fires.	Engineering Design Consultant	Planning & Design Phase

Performance	»	Design	meets	objective	es and doe	es no	ot deg	rade the env	vironment.
Indicator	»	Design	and	layouts	respond	to	the	mitigation	measures

to the mitigation measures and

	»	recommendations in the EIA report and recommendations of the specialist walk-though surveys. Final surveyed route alignment minimises any negative environmental impacts and maximises any benefits.
Monitoring	»	Ensure that the design implemented meets the objectives and mitigation measures in the EIA report through review of the design by the Project Manager and Environmental Control Officer (ECO) prior to the commencement of construction.

OBJECTIVE: To ensure adequate regard has been taken of landowner / stakeholder concerns and that these are appropriately addressed

For a 400kV transmission power line servitude of approximately 55 m is required. A total of 110m is therefore required for the 2X400kV turn-in transmission power lines. This servitude is established along the entire length of the power line, for which the affected landowner is appropriately compensated. Within this servitude, Eskom Transmission has certain rights and controls that support the safe and effective operation of the power line. The negotiation process for this servitude is undertaken by Eskom Transmission directly with the appropriate landowner and culminates in the signing of a servitude agreement. Here Eskom Transmission enters into a legal agreement with the landowner. The agreements will detail such aspects as the exact location and extent of the servitude, and access arrangements and maintenance responsibilities, as well as any specific landowner requirements for construction and maintenance of the power line, as well as regarding rehabilitation measures.

Project	Project components affecting the objective:
component/s	» Turn-in power line» Substation extension site
	» access roads
Potential Impact	» Landowners impacted by proposed alignment of the power lines, positioning of towers and access road/s
Activities/risk	» Positioning of towers and access roads
sources	 » Alignment of power line and placement of towers within the approved corridor » Positioning of substation
Mitigation:	» To ensure adequate regard has been taken of concerns of affected
Target/Objective	and surrounding landowners and that these are appropriately addressed
	» Minimise potential impacts on local land use and business potential

Mitigation: Action/control

Responsibility

Timeframe

Mitigation: Action/control	Responsibility	Timeframe
Initiate negotiations with all affected landowners timeously. Address reasonable expectations/requests of landowners, where possible.	Eskom Lands and Rights	Ideally initiated together with submission of final EIA. Finalised prior to construction.
Avoid the resettlement and/or displacement of households as far as possible. If resettlement is unavoidable, compensate at market related rates for property value loss as indicated by an independent valuations expert.	Eskom Lands and Rights	Planning phase
Careful consideration should be given to the final route alignment and tower placements to limit the negative impact on properties as far as possible.	Engineering Design Consultant	Planning phase
Careful consideration should be given to the tower designs.	Engineering Design Consultant	Planning phase
Balance technical and financial considerations against environmental constraints and opportunities in finalising the design of key elements (such as the tower design and required servitude width).	Eskom	Tender Design & Design Phase
Where possible, towers should be placed on the border of properties.	Engineering Design Consultant	Planning phase
Route transmission lines as far away from existing structures as possible.	Engineering Design Consultant	Planning phase
Locate new power lines directly adjacent to existing power lines, as far as possible	Engineering Design Consultant	Planning phase
A specific contact person should be identified to allow community members and property owners to easily direct their queries and concerns and obtain general information regarding the construction process	Eskom	Planning phase & continuing throughout project implementation
Residents should be informed of the construction activities and schedules prior to the construction workforce entering any property	Eskom	Duration of contract
Eskom should liaise with landowners and developers in the area, including members of farmers associations, AGRIGauteng and project proponents during the negotiation phase of the project to ensure a route alignment which would ensure the protection of the land value and resources and which would also be to the socio-economic benefit of the communities	Eskom	Planning phase

Performance	»	Appropriate	and	fair	neg	otiation	should	be	un	dertake	n wit	h all
Indicator		affected landowners.										
	»	Landowners	sho	uld	be	afforde	d reas	onat	ole	and	approp	oriate

		rights/access.
Monitoring	»	Not applicable.

MANAGEMENT PLAN FOR THE TSHWANE STRENGTHENING PROJECT: CONSTRUCTION CHAPTER 5

5.1. Overall Goal for Construction

Overall Goal for Construction: Undertake the construction phase of the Tshwane Strengthening Project Phase 1 in a way that:

- » Ensures that construction activities are properly managed in respect of environmental aspects and impacts.
- » Enables the construction activities to be undertaken without significant disruption to other land uses in the area, in particular with regard to effects on local residents, farming practices, traffic and road use and noise impacts.
- » Minimises the impact on the vegetation, fauna, avifauna and habitats within the area, and where possible adds to the botanical record of this area.
- » Minimises the impact on the archaeological and historical value of the area, and where possible adds to the archaeological record of this area.

This section should be read in conjunction with Eskom Transmission's Draft Environmental Management Plan (EMP) for construction, which is included within Appendix A. Generic environmental specifications and guidelines included within this draft EMP are not repeated here.

5.2. Project Responsibilities and Reporting Structure during the Construction Phase

Several professionals will form part of the construction team. The most important from an environmental perspective are the **Project Manager/Site Manager**, the **Environmental Control Officer** (ECO), the **contractor** and the **developer**.

The Project Manager/Site Manager represents and acts on behalf of Eskom Transmission regarding the administration of contracts, and is responsible for the implementation of the EMP on the site during the pre-construction and construction phases of the project. The ECO is responsible for monitoring the implementation of the EMP during the design, pre-construction and construction phases of the project. The contractor is responsible for abiding by the mitigation measures of the EMP which are implemented by the Project Manager during the construction phase.

Figure 5.1 details the reporting structure for the construction phase of the transmission power lines and substation.

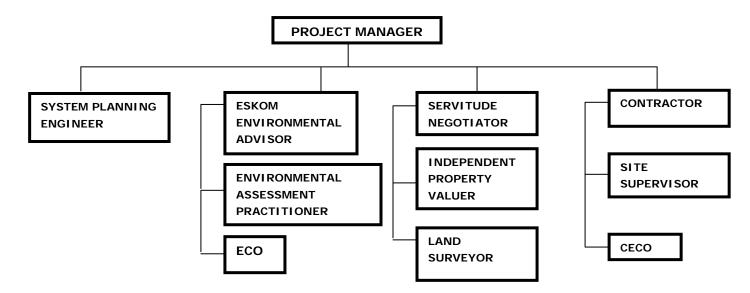


Figure 5.1: Reporting structure for the construction phase of the transmission power lines and substation (as per the Eskom Transmission Draft EMP – refer to Appendix A)

The developer (i.e. Eskom Transmission) is responsible for the implementation of the EMP during the operational and decommissioning phases of the project. Decommissioning will entail the appointment of a new professional team and responsibilities will be similar to those during the design, pre-construction and construction phases.

Specific responsibilities of each of these parties are detailed in the sections which follow.

5.2.1. Project Manager/Site Manager

The Project Manager/Site Manager is responsible for overall management of project and EMP implementation. The following tasks will fall within his/her responsibilities:

- » Be aware of the findings and conclusions of the Environmental Impact Assessment and the conditions stated within the Environmental Authorisation (once issued).
- » Be familiar with the recommendations and mitigation measures of this EMP, and implement these measures.
- » Monitor site activities on a daily basis for compliance.
- » Conduct internal audits of the construction site against the EMP.
- » Confine the construction site to the demarcated area.
- » Rectify transgressions through the implementation of corrective action.

5.2.2. Environmental Control Officer

The Environmental Control Officer is responsible for the implementation of the EMP during the construction phase, as well as for liaison between Eskom, the Contractor and the Landowners. The following tasks will fall within his/her responsibilities:

- » Be aware of the findings and conclusions of the Environmental Impact Assessment and the conditions stated within the Environmental Authorisation (once issued).
- » Be familiar with the recommendations and mitigation measures of this EMP.
- » Convey the contents of this document, the conditions of the Record of Decision (Environmental Authorisation) from DEA as well as the Landowner Special Conditions to the Contractor site staff and discuss the contents in detail with Eskom Project Manager and Contractor at a pre-construction meeting.
- » Educate the construction team about the management measures stipulated within the EMP and Environmental Authorisation. This formal induction training is a requirement of ISO 14001 and shall be done with all main and sub-contractors. Records of the training date, people who attended and discussion points shall be kept by the ECO.
- » Undertake regular liaison with the construction team and the project leader.
- » Conduct weekly / monthly audits of the construction site according to the EMP and Environmental Authorisation.
- » Maintain records of non-compliance with the conditions of the Environmental Authorisation and the EMP.
- » Recommend corrective action for any non-compliance incidents on the construction site.
- » Report progress made on a monthly basis to the Project Manager/Site Manager and Land & Rights EIA Manager. These reports shall be available at all times, on site or in project file and on request by auditors, DEA and other I&APs.
- » All negotiations for any reason shall be between the ECO, the affected parties and the Contractor. No verbal agreements shall be made. All agreements shall be recorded in writing and all parties shall co-sign the documentation.
- The affected parties shall always be kept informed about any changes to the construction programme should they be involved. If the ECO is not on site the Contractor should keep the affected parties informed. The contact numbers of the Contractor and the ECO shall be made available to the affected parties. This will ensure open channels of communication and prompt response to queries and claims.

5.2.3. Contractor

The contractor is responsible for the implementation and compliance with recommendations and conditions of the EMP.

» Ensure compliance with the EMP at all times during construction.

- » Provide all necessary supervision during the execution of the project. He/ She should be available on site all the time.
- » Comply with special conditions as stipulated by landowners during the negotiation process.
- Inform and educate all employees about the environmental risks associated with the various activities to be undertaken, and highlight those activities which should be avoided during the construction process in order to minimise significant impacts to the environment.
- » Maintain an environmental register which keeps a record of all incidents which occur on the site during construction. These incidents include:
 - * Public involvement / complaints
 - * Health and safety incidents
 - * Hazardous materials stored on site
 - * Non-compliance incidents
- » Where construction activities are undertaken is close to any inhabited area, the necessary precautions shall be taken by the Contractor to safeguard the lives and property of the inhabitants.
- » The Contractor shall under no circumstances interfere with the property of landowners, Grid staff or nearby communities.
- » Should the Contractor require clarity on any aspect of the EMP the Contractor must contact the Environmental Consultant/Officer for advice.

5.3. Environmental Monitoring

A monitoring programme shall be implemented for the duration of the construction phase of the project. This programme must include:

- » Two weekly audits during the first month where after monthly audits should be conducted by the ECO, which are according to the EMP and Environmental Authorisation's conditions. These audits can be conducted randomly and do not require prior arrangement with the Project Manager.
- » Compilation of an audit report with a rating of the compliance with the EMP. This report must be submitted to the relevant authorities (i.e. DEA).

The ECO shall keep a photographic record of any damage to areas outside the demarcated site area. The date, time of damage, type of damage and reason for the damage shall be recorded in full to ensure the responsible party is held liable. All claims for compensation emanating from damage shall be directed to the ECO for appraisal. The Contractor shall be held liable for all unnecessary damage to the environment. A register shall be kept of all complaints from the landowner, Grid or community. All complaints/claims must be handled immediately to ensure timeous rectification/ payment by the responsible party.

5.4. Objectives for Construction

In order to meet the goals, the following objectives have been identified, together with necessary actions and monitoring requirements.

OBJECTIVE: Environmentally sensitive location of construction equipment camps along the power line servitude and at the substation site

It is expected that all construction workers will be accommodated from their residential areas and townships outside of any sensitive areas and within the existing accommodation within the study area as far as possible. In addition, construction equipment will need to be stored at the substation site and at an appropriate location along the power line route for the duration of the construction period.

Project	Project components affecting the objective:
component/s	» Turn-in power lines
	» Substation extension area
	» access roads
Potential Impact	» Damage to protected / endangered vegetation
	» Damage to and/or loss of topsoil
	» Compacting of ground
	» Impacts on the surrounding environment due to inadequate sanitation
	and waste removal facilities at construction crew camp
Activities/risk	» Bush clearing and levelling of equipment storage area/s
sources	» Access to and from the equipment storage area/s
	» Construction crew camp
Mitigation:	» To minimise impacts on the social and biophysical environment.
Target/Objective	» To limit equipment storage to within the demarcated site

Mitigation: Action/control	Responsibility	Timeframe
Before construction commences, representatives from the local authority and community-based organisations (e.g. residents associations), as well as neighbouring residents should be informed of the details of the construction company, size of the workforce and construction schedules	Eskom	Pre-construction
The exact siting of the construction equipment camp shall be negotiated with the relevant landowner, and must take cognisance of any no-go and sensitive areas identified by the EIA studies. The location of this construction equipment camp shall be approved by the project Environmental Control Officer (ECO)	Contractor	Pre-construction
Minimise bush clearing and levelling for equipment	Contractor	Erection: during

Mitigation: Action/control	Responsibility	Timeframe
storage areas.		site establishment Maintenance: for duration of Contract
Minimise the possibility of erosion due to removal of vegetation.	Contractor	Erection: during site establishment Maintenance: for duration of Contract
Establish the necessary ablution facilities with chemical toilets. Provide adequate sanitary facilities and ablutions for construction workers (1 toilet per every 15 workers) at appropriate locations along the servitude.	Contractor	Erection: during site establishment Maintenance: for duration of Contract
Ablution or sanitary facilities should not be located within 100 metres from a 1:100 year flood line including water courses, wetlands or within a horizontal distance of less than 100 metres, whichever is applicable	Contractor	During site establishment, construction and maintenance
Supply adequate waste collection bins at construction equipment camps and at site where construction is being undertaken.	Contractor	Erection: during site establishment Maintenance: for duration of Contract within a particular area
Dispose of all solid waste collected at an appropriately registered waste disposal site. The disposal of waste shall be in accordance with all relevant legislation. Under no circumstances may waste be burnt on site.	Contractor	Erection: during site establishment Maintenance: for duration of Contract within a particular area
Where a registered waste site is not available close to the construction site, provide a method statement with regard to waste management.	Contractor	Site establishment
Rehabilitate all disturbed areas along the servitude and at the construction equipment camp as soon as construction is complete within an area.	Contractor	Duration of Contract
Rehabilitate all disturbed areas at the substation site not occupied by permanent infrastructure as soon as construction is complete.	Contractor	Duration of Contract

Performance Indicator	 Written agreement between landowner and Contractor regarding occupation of the construction site. No visible erosion scars once construction in an area is completed. No claims regarding damage leading to litigation due to unauthorised removal of vegetation. All damaged areas successfully rehabilitated one year after completion No damage to wetland or river areas. Appropriate waste management.
Monitoring	 Regular audits of the construction camps and areas of construction along the servitude and at the substation site. An incident reporting system (which is in line with Eskom's requirements in this regard) should be used to record non-conformances to the EMP.

OBJECTIVE: Securing of the site

The Contractor must recognise that the site is situated in relatively close proximity to residences in some areas (albeit rural setting), and must therefore take all reasonable measures to ensure the safety of the public in the surrounding area during the construction phase. Where the public could be exposed to danger by any of the works or site activities, the Contractor must, as appropriate, provide suitable flagmen, barriers and/or warning signs in all appropriate languages for the area, all to the approval of the Site Manager.

Care should be taken that the construction activities do not pose any safety risks to the animals and children.

All unattended open excavations shall be adequately demarcated and/or fenced (fencing shall consist of a minimum of three strands of wire wrapped with danger tape). Adequate protective measures must be implemented to prevent unauthorised access to the working area and the access routes.

Project	Project components affecting the objective:
component/s	» power lines
	» substation
	» access roads
Potential Impact	» Hazards to landowners and public
	» Security of materials and equipment
Activities/risk	» Open excavations (foundations)
sources	» Movement of construction vehicles in the area and within the
	servitude and substation site
Mitigation:	» To secure the site against unauthorised entry

Target/Objective » To protect members of the public/landowners/residents

Mitigation: Action/control	Responsibility	Timeframe
Secure site, working areas and excavations in an appropriate manner, as agreed with the SHE Representative.	Contractor	Erection: during site establishment Maintenance: for duration of Contract
Where necessary to control access, fence and secure the area.	Contractor	Erection: during site establishment Maintenance: for duration of Contract
Fence and secure Contractor's equipment camp.	Contractor	Erection: during site establishment Maintenance: for duration of Contract
The construction sites should be fenced off to avoid any unauthorised individuals, especially children entering the site.	Contractor	During of construction

Performance	» Site is secure and there is no unauthorised entry.
Indicator	» No members of the public/ landowners injured.
Monitoring	 Regular visual inspection of fence for signs of deterioration/forced access. An incident reporting system (which is in line with Eskom's requirements in this regard) should be used to record non-conformances to the EMP.

OBJECTIVE: Appropriate sourcing of labour

Construction of the substation and power lines will largely require the use of skilled labourers. However, some unskilled labour opportunities exist, mainly associated with excavation of foundations, erection of fencing, etc. Opportunities for low to medium skilled local labour are possible although limited. It is expected that the low to medium skilled people could be sourced from the nearby townships like Tembisa.

To ensure that social impacts are mitigated during construction it is recommended that the following be implemented and monitored by a Social Engagement Officer:

- » A Local Labour and Workforce Plan;
- » An Influx Management Plan;
- » A Grievances Mechanism for the construction phase; and
- » A Stakeholder Engagement and Education plan for construction.

Project	Project components affecting the objective:
component/s	» power lines
	» substation
	» access roads
Potential Impact	» Job opportunities for unskilled labourers from the local communities
Activities/risk	» Unskilled job opportunities (excavation activities, erection of fences,
sources	eradication of weed species by hand, etc.)
Mitigation:	» To ensure that local labour is utilised as far as possible
Target/Objective	

Mitigation: Action/control	Responsibility	Timeframe
The use of labour intensive construction measures should be used where appropriate.	Contractor	Duration of Contract
Training of labour should be undertaken to benefit individuals beyond completion of the project.	Contractor	Duration of Contract
Labour should be sourced from the local community where possible, by developing a strategy to involve local labour in the construction process.	Contractor	Duration of Contract
The tender documentation for the construction of the power lines and substation should stipulate the use of local labourers or enterprises as far as possible.	Eskom	Duration of Contract
Eskom should ensure an equitable process whereby minorities.	Eskom	Duration of construction
The contractors should liaise with the appropriate ward councillors and community structures to determine possible candidates to be employed as sub-contractors.	Contractor	Duration of Contract
Contractors should use local skills, or train semi-skilled people or re-skill appropriate candidates for employment purposes where possible. Onsite training should focus on the development of transferable skills (technical, marketing and entrepreneurial skills) to ensure long term benefits to the individuals involved.	Contractor	Duration of Contract

Performance	»	To a certain extent, local economic development (LED) is supported.
Indicator		
Monitoring	»	An incident reporting system (which is in line with Eskom's
		requirements in this regard) should be used to record non-
		conformances to the EMP.

OBJECTIVE: To ensure landowner / stakeholder concerns are adequately addressed

Project	Project components affecting the objective:
component/s	» power lines
	» substation
	» access roads
Potential Impact	» Landowners impacted by proposed alignment of the power line,
	positioning of towers and access road/s
Activities/risk	» Lack of awareness of landowner concerns
sources	» Lack of communication with landowners
Mitigation:	» To ensure adequate regard has been taken of concerns of affected
Target/Objective	and surrounding landowners and that these are appropriately
	addressed

Mitigation: Action/control	Responsibility	Timeframe
A Community Liaison Officer or Social Engagement	Contractor	Construction
Officer should be on site at all times.		
Members of the construction team should behave	Contractor	Duration of
fittingly at all times.		contract
Construction workers should not access private	Eskom / Contractor	Duration of
properties without prior notification of the property		contract
owners		
The contractor should coordinate with landowners in	Eskom / Contractor	Duration of
terms of access and construction activities in order to		contract
minimise disturbance		

Performance Indicator	»	No complaints received regarding construction activities from property owners.	
	»	Any complaints and issues received are timeously attended to and addressed	
Monitoring	»	An incident reporting system must be used to record non- conformances to the EMP.	

OBJECTIVE: Protection of avifauna

Bird interactions with the power lines can be anticipated during the operation phase of the power lines. These are, however, well researched in the South African context (through the EWT and Eskom partnership). The main impacts expected are as a result of collisions with the earth wire and disturbance of bird species in the area.

As a result of long-term monitoring, Eskom are in a position to make use of 'birdfriendly' towers and conductor configurations for their power lines. Exact spans requiring marking and towers requiring bird guards shall be determined by a suitably qualified specialist during an avifaunal walk-through survey to be conducted as part of the site-specific EMP phase.

Electrocution in the proposed substation extension HV yard is possible when certain species enter the HV yard. In general the sensitive Red Data species do not enter substation yards due to disturbance levels.

A number of mechanisms exist through which birds are able to cause electrical faults. These include:

» Bird streamer induced faulting, whereby the fault is caused by the bird releasing a "streamer" of faeces which can constitute an air gap intrusion between the conductor and the earthed structure.

- » Bird pollution, whereby a flashover occurs when an insulator string gets coated with pollutant, which compromises the insulation properties of the string.
- » Bird nests, which may cause faults through nest material protruding and constituting an air gap intrusion

Project	List of project components affecting the objective:
component/s	» Turn-in power lines
	» substation HV yard
Potential Impact	» Loss of birds as a result of collision with the power line earth wire
	» Disturbance to bird species in the area as a result of maintenance
	activities
	» Impact of birds on quality of supply
Activity/risk	» Overhead power line
source	» Substation HV yard
Mitigation:	» More accurately determine the impact of the operating substation and
Target/Objective	power lines on priority bird species
	» To minimise the number of bird collisions on the power line
	» To minimise the amount of natural habitat destroyed during
	construction of this power line
	» To minimise the number of electrical faults caused by birds

Mitigation: Action/control	Responsibility	Timeframe
Suitable anti collision marking devices should be fitted on earth wires of high risk sections of line identified during avifaunal walk down.	Eskom / specialist	Should be fitted at construction as soon as line is strung. Relevant sections to be identified by EWT once line profiles are available
Bird Guards should be fitted on all self-supporting type towers, as per Eskom Transmission guidelines (Appendix B)	Eskom / specialist / construction teams.	Should be fitted at construction. Relevant towers should be identified by EWT once line profiles are available
Construction teams should take care in all sensitive areas (i.e. streams and grassland) not to impact any more on natural habitat than is absolutely necessary. Vehicle and machinery access to these areas should be strictly controlled.	Eskom / Construction Teams	Duration of contract

Performance > No bird collisions on the power line once built – this will be monitored by standard Eskom line patrols, and random public detection of carcasses.

	» »	No undue destruction or alteration of natural habitat. No bird related faulting on line once built – this will be monitored by Eskom's line performance management systems.
Monitoring	»	Eskom's standard line patrols will detect any bird collisions that occur. Landowners are also likely to detect and report any collisions that occur
	» »	This will be checked regularly during construction by the ECO Eskom's standard line performance monitoring will detect whether any
		bird related faulting occurs on this power line once operational.

OBJECTIVE: Protection of sensitive areas, vegetation and faunal habitats

The construction of a power lines require the clearance of vegetation at the tower footprints, along access roads, at construction equipment camps and along the centre line of the servitude for stringing of the conductors. Construction of the substation requires the clearance of vegetation within the development footprint and along any new access roads.

Impacts on sensitive areas including vegetation and faunal habitats at the construction stage are expected to be mainly as a result of direct permanent loss of vegetation in development footprint areas. In order to minimise impacts on flora, fauna and ecological processes, the development footprint and associated disturbance to topsoil should be limited.

Project	List of project components affecting the objective:
component/s	» power line towers
	» substation extension site
	» access roads
	» construction equipment camp
Potential Impact	» Localised loss of sensitive, protected and/or Red Data plant species
	» Disturbance and/or destruction of sensitive terrestrial habitats
	» Disturbance to plant communities and habitats
Activity/risk	» Clearing of tower footprints, servitude centre line and access roads
source	» Clearing and levelling of substation site
	» Traffic to and from site during all phases of construction (i.e. from
	surveying to rehabilitation of an area).
	» Site preparation and earthworks
	» Excavation of foundations
	» Mobile construction equipment
	» Dumping or damage by construction equipment outside of
	demarcated construction areas.
Mitigation:	» To retain natural vegetation as far as possible.

»

To minimise footprints of disturbance of vegetation/habitats along the servitude and on the substation site

Mitigation: Action/control	Responsibility	Timeframe
Undertake specialist walk-through surveys of each tower footprint and the substation site in terms of ecology and avifaunal aspects	Specialist consultants	Preconstruction
Areas to be cleared shall be clearly marked in the field to eliminate unnecessary clearing.	ContractorinconsultationwithSpecialist	Pre-construction
The extent of clearing and disturbance to the indigenous vegetation shall be kept to a minimum so that the impact on flora and fauna habitats is restricted.	Contractor	Site establishment & duration of contract
All rescued species shall be bagged (and cuttings taken where appropriate) and kept in an on-site nursery (if water can be provided; otherwise off-site) and shall be returned to site once construction activities are completed and rehabilitation of a disturbed area is required.	Contractor in consultation with Specialist	Site establishment & duration of contract
During construction, unnecessary disturbance to habitats shall be strictly controlled. Avoiding any sensitive habitats with construction vehicles and equipment during construction must be ensured.	Contractor in consultation with Specialist	Duration of contract
Identify areas where surface disturbances will occur and remove topsoil to a depth of approximately 0.75m	Contractor	Construction phase
Utilise existing access roads as far as possible.	Contractor	Duration of contract
A site rehabilitation programme shall be formulated following the specialist walk-though survey, and must be implemented as soon as possible after construction is completed in an area.	Contractor in consultation with Specialist	Duration of contract
Limit construction, maintenance and inspection activities to dry periods in order to curb occurrence/ augmentation of erosion in areas of existing erosion, destabilising of substrate in areas of high slopes, riparian zones, etc	Contractor, Eskom	Construction phase
Remove invasive and alien vegetation, particularly in vicinity of riparian zones transformed areas where alien and invasive trees are known to occur.	ECO, Contractor	Construction phase
Prevent impacts on any surface water as a result of hazardous materials, contamination, unnecessary crossing by vehicles or personnel, extraction, drinking or other human uses, construction and maintenance activities	ECO, Contractor, Eskom	Construction phase
Develop emergency maintenance operational plan to	Eskom, Contractor	Construction

Mitigation: Action/control	Responsibility	Timeframe
deal with any event of contamination, pollution or spillages, particularly in riparian areas		phase
Sensitive animal or bird species on private properties should be screened from the dust and construction activities in consultation with the property owners and/or breeders	Contractor	Duration of contract
Demarcate areas of importance that should be protected against accidental impact during construction phase	ECO	Construction phase

Performance Indicator	 » No disturbance outside of designated work areas. » Minimised clearing of existing/natural vegetation. » Limited impacts on areas of identified and demarcated sensitive habitats/vegetation.
Monitoring	 » Observation and monitoring of vegetation clearing activities by ECO throughout construction phase. » Supervision of all clearing and earthworks. » An incident reporting system must be used to record non-conformances to the EMP.

OBJECTIVE: Protection of sites of heritage value

The following types and ranges of heritage resources as outlined in Section 3 of the National Heritage Resources Act (No 25 of 1999) were recorded in or near the study area:

» Grave sites along alternative corridor 1 and 2.

The main cause of impacts to archaeological sites is physical disturbance of the material itself and its context. The heritage and scientific potential of an archaeological site is highly dependent on its geological and spatial context. This means that even though, for example a deep excavation may expose archaeological artefacts, the artefacts are relatively meaningless once removed from the area in which they were found. Large-scale excavations for foundations will damage archaeological sites, as will road construction activities.

Project	Lis	List of project components affecting the objective:							
component/s	»	Turn-in po	ower line	towe	ers				
	»	Substatio	n extensio	on ar	ea				
	»	access roa	ads						
Potential Impact	»	Heritage	objects	or	artefacts	found	during	construction	are

		inappropriately managed or destroyed
Activity/risk	»	Site preparation and earthworks
source	»	Excavation of foundations
	»	Construction equipment movement on site
Mitigation:	»	To ensure that any heritage objects found on site are recorded and/or
Target/Objective		treated appropriately and in accordance with the relevant legislation

Mitigation: Action/control	Responsibility	Timeframe
Areas required to be cleared during construction shall be clearly marked in the field to avoid unnecessary disturbance of adjacent areas (which will not be surveyed in detail by a heritage specialist).	Contractor in consultation with Specialist	Pre-construction
Familiarise all staff and contractors with procedures for dealing with heritage objects/sites.	ECO/specialist	Pre-construction
Project employees and any contract staff should maintain, at all times, a high level of awareness of the possibility of discovering heritage sites.	Eskom/Contractor	Duration of contract
If a heritage object is found, work in that area shall be stopped immediately, and appropriate specialists brought in to assess to site, notify the administering authority of the item/site, and undertake due/required processes.	Eskom/Contractor in consultation with Specialist	Duration of contract
Apply for sampling permits from SAHRA for work on any archaeological sites identified as needing intervention – in other words any archaeological site that will be directly affected by the proposed transmission power lines, substation or access roads.	Eskom in consultation with Specialist	Pre-construction

Performance Indicator	 » No disturbance of heritage sites outside of designated work areas. » All heritage items located are dealt with as per the legislative guidelines.
Monitoring	 » Observation of excavation activities by ECO throughout construction phase. » Supervision of all clearing and earthworks. » Due care taken during earthworks and disturbance of land by all staff and any heritage objects found reported and appropriate permits obtained from SAHRA prior to the disturbance or destruction of heritage sites. » An incident reporting system should be used to record non-conformances to the EMP.

OBJECTIVE: Appropriate management of topsoil

Topsoil will be required to be stripped in areas affected by construction activities, including excavation of tower foundations, clearance and levelling of the substation site and establishment of access roads (where required).

Project	List of project components affecting the objective:
component/s	» Turn-in power line towers
	» Substation extension area
	» access roads
Potential Impact	» Loss of topsoil
Activity/risk	» Site preparation and earthworks
source	» Excavation for tower base foundations
	» Construction of access roads
Mitigation:	» To minimise disturbance to topsoil
Target/Objective	» Appropriately remove and store topsoil in such a way to ensure
	effective use of this topsoil in subsequent rehabilitation of disturbed
	areas

Mitigation: Action/control	Responsibility	Timeframe
Areas to be cleared shall be clearly marked to eliminate the potential for unnecessary clearing of topsoil.	Contractor	Pre-construction
Construction activities shall be restricted to demarcated areas so that impact on soils is restricted.	Contractor	Site establishment & duration of contract
Prior to the commencement of earthworks the average depth of topsoil shall be determined. The full depth of topsoil should be stripped from areas affected by construction and related activities prior to the commencement of major earthworks. This should include the building footprints, working areas and storage areas. Topsoil must be reused where possible to rehabilitate disturbed areas.	Contractor and ECO	Site establishment & duration of contract
Excavated topsoil shall be stockpiled separately from subsoil and adequately protected against erosion until replaced during rehabilitation. As far as possible, topsoil should not be stored for longer than 3 months.	Contractor	Site establishment & duration of contract
The maximum topsoil stockpile height should not exceed 2m in order to preserve micro-organisms within the topsoil, which can be lost due to compaction and lack of oxygen.	Contractor	Duration of contract

Performance

»

No disturbance outside of designated work areas.

Indicator	»	Minimise loss of topsoil.
Monitoring	» » »	Observation and monitoring of topsoil stripping and storage activities by ECO throughout construction phase. Supervision of all clearing and earthworks. An incident reporting system should be used to record non- conformances to the EMP.

OBJECTIVE: Erosion and sediment control

The construction of the transmission power lines and the substation requires foundations to be constructed in order to increase the stability of the structures. The depth of the foundations will be determined by the underlying geology of an area.

The greatest impact on the geology and soil associated with the construction of any structures is the potential for soil erosion. This impact depends on the soil erosion potential of the overlying soils. The potential soil erosion rate of the area is considered to be high due to the nature of the soils in the area, and numerous eroded areas present within the study area.

Project	Project components affecting the objective:
component/s	» Power line towers
	» Substation extension
	» access roads
Potential Impact	» Erosion and soil loss associated with both wind and water
	» Sediment entering surrounding hydrological system

Activities/risk	»	Water and wind erosion of cleared and excavated areas
sources	»	Stormwater run-off from sealed surfaces at the substation site
Mitigation:	»	To minimise erosion on site and along gravel access roads during
Target/Objective		construction
	»	To provide permanent erosion and sediment control measures, where required
	»	To minimise the risk of sedimentation of water resources during the
		construction phase

Mitigation: Action/control	Responsibility	Timeframe
A Stormwater Management Plan for the substation site, detailing the location and design of stormwater and sediment control devices shall be prepared and approved prior to the commencement of construction activities.	Contractor	Pre-construction
All areas susceptible to erosion shall be protected with	Contractor	Duration of

Mitigation: Action/control	Responsibility	Timeframe
suitable erosion control measures from the onset of the project.		contract
All stockpiles shall be positioned away from drainage lines and rivers.	Contractor	During site establishment and any activity related to earthworks
The time from commencement of construction to rehabilitation shall be kept to a minimum in order to limit the period of surface exposure and thereby limit the potential for erosion.	Contractor	Duration of contract
Disturbance of vegetation and topsoil shall be kept to a practical minimum.	Contractor	Duration of contract
Movement of vehicles on-site must be on approved and formalised access roads only, which shall be adequately maintained throughout construction.	Contractor	Duration of contract
Culverts of adequate size must be provided across drainage lines for any access roads established to the substation site and within the power line servitude.	Contractor	Erection: during site establishment Maintenance: for duration of contract
The use of silt fences and sand bags must be implemented in areas that are susceptible to erosion.	Contractor	Duration of contract
Access roads and/or tracks used during construction which are not required for maintenance purposes or for use by the landowner shall be closed and appropriately rehabilitated.	Contractor	Completion of construction

Performance Indicator	 » No evidence of erosion is present in construction areas or along gravel access roads. » No evidence of excessive sedimentation of water resources.
Monitoring	 Regular visual inspections of the construction areas and along gravel access roads for signs of erosion. Fortnightly visual inspection of sediment and water quality control devices throughout construction phase and during or following major rain events.
	 Immediate reporting by personnel of damaged or ineffective sediment control measures or potential water contamination to Site Manager. An incident reporting system should be used to record non- conformances to the EMP.

OBJECTIVE: Appropriate Handling and Storage of Equipment and Materials

Construction equipment and materials will be required to be stored on site. The appropriate handling of storage of these materials and equipment is important in order to minimise impacts on the surrounding environment.

Project	Project components affecting the objective:
component/s	» power lines
	» substation
	» access roads
Potential Impact	» Hazards to the natural environment, landowners, community
	members and the general public
	» Security of materials and equipment
Activities/risk	» Transport, storage and handling of potentially hazardous materials
sources	» Storage and maintenance of construction equipment
Mitigation:	» To ensure environmental best practice in terms of the transport,
Target/Objective	storage and handling of construction materials and equipment
	» To ensure that the transport, storage and handling of chemicals and
	hydrocarbons on-site does not cause pollution to the environment or
	harm to persons
	» To ensure that the storage and maintenance of machinery on-site
	does not cause pollution of the environment or harm to persons

Mitigation: Action/control	Responsibility	Timeframe
All construction equipment shall be stored within the	Contractor	Duration of
formal construction equipment camp		contract
Routine servicing and maintenance of vehicles will not	Contractor	Duration of
take place on-site (except for emergency situations or		contract

TSHWANE STRENGTHENING PROJECT PHASE 1 (APOLLO-VERWOERDBURG), GAUTENG PROVINCE: Draft Environmental Management Plan

Mitigation: Action/control	Responsibility	Timeframe
large cranes which cannot be moved off-site). If repairs of vehicles must take place outside of designated areas, an appropriate drip tray will be used to contain any fuel or oils.		
All stored fuels must be maintained within a bund and on a sealed surface.	Contractor	Duration of contract
Only designated areas must be used for storage of construction materials, soil stockpiles, machinery and other equipment	Contractor	Duration of contract
Specific areas shall be designated for cement batching plants (if required). The cement batching plant must be contained within a bunded area. Sufficient drainage for these plants must be in place to ensure that soils do not become contaminated.	Contractor	Duration of contract
Concrete and chemicals must be mixed on plastic linings and provisions should be made to contain spillages or overflows into the soil.	Contractor	Duration of contract
Any storage tanks containing hazardous materials must be placed in bunded containment areas with sealed surfaces. The bund walls must be high enough to contain 110% of the total volume of the stored hazardous material.	Contractor	Duration of contract
Any hazardous substances must be stored away from any water body.	Contractor	Duration of contract
Noise created by the loading and off loading of construction material should be limited as far as possible,	Contractor	Duration of contract
Workshop areas shall be monitored for oil and fuel spills and such spills shall be cleaned and remediated to the satisfaction of the ECO. The Contractor shall be in possession of an emergency spill kit that must be complete and available at all times on site.	Contractor/ECO	Duration of contract
Hazardous waste handling and spill response training shall be included for staff and contractors as part of site induction.	Contractor/ECO	Duration of contract
Corrective action must be undertaken immediately if a complaint is made, or potential/actual leak or spill of polluting substance identified. This includes stopping the contaminant from further escaping, cleaning up the affected environment as much as practically possible and implementing preventive measures.	Contractor	Duration of contract
Spill response procedures must include removal/ disposal of potentially contaminated water and soil.	Contractor	Duration of contract
Any contaminated/polluted soil removed from the site must be disposed of at a licensed hazardous waste	Contractor	Duration of contract

Mitigation: Action/control	Responsibility	Timeframe
disposal facility.		
Oily water from bunds at the substation shall be removed from site by licensed contractors.	Contractor	Duration of contract
Spilled cement or concrete must be cleaned up as soon as possible and disposed of at a suitably licensed waste disposal site.	Contractor	Duration of contract
Any storage and disposal permits/approvals which may be required shall be obtained, and the conditions attached to such permits and approvals shall be compiled with.	Contractor	Duration of contract
Transport of all hazardous substances shall be in accordance with the relevant legislation and regulations.	Contractor	Duration of contract
Once construction has been completed on site and all excess material has been removed, the storage area must be appropriately rehabilitated. If the area has been badly damaged, re-seeding shall be done and fencing in of the area shall be considered if livestock will subsequently have access to such an area.	Contractor	Completion of construction

Performance Indicator	 Construction equipment and materials are appropriately stored. No impacts on the surrounding environment occur as a result of the inappropriate handling and storage of equipment and materials.
Monitoring	 Regular inspection of the construction equipment camp to ensure that appropriate handling and storage practices are in place. Regular monitoring of the area surrounding the construction equipment camp to identify any impacts on the environment from this area. A complaints register shall be maintained, in which any complaints from the community will be logged. Complaints shall be investigated and, if appropriate, acted upon. An incident reporting system (which is in line with Eskom's requirements in this regard) should be used to record non-conformances to the EMP

OBJECTIVE: Appropriate Access and Traffic Management

The construction phase of the project will be the most significant in terms of generating traffic impacts; resulting from the transport of equipment (including substation and power line components) and materials and construction crews to the site and the return of the vehicles after delivery of materials and equipment to site.

Project	List of project components affecting the objective:
component/s	 » power lines » substation » access roads
Potential Impact	 » Impacts on traffic movement along major routes (e.g. M57) where components are to be transported » Risk of accidents » Generation of dust and noise from increased vehicles moving on gravel roads to and along the power line servitude and substation site
Activity/risk source	 > Use of existing and new gravel roads to access the power line servitude and substation site > Increased traffic movement (especially heavy/abnormal load vehicles) > Traffic congestion from abnormal weight or sized loads > Transportation of ready-mix cement from batching plant to the power line servitude and substation site > Mobile construction equipment movement on-site
Mitigation: Target/Objective	 To minimise impacts on existing gravel access roads, where these are to be used for construction purposes To minimise the creation of new access roads along the power line servitude To minimise impact of traffic associated with the construction of the power line and substation on local traffic To minimise potential for negative interaction between pedestrians or sensitive users and traffic associated with the construction phase To ensure all vehicles are roadworthy and all materials/equipment are carried appropriately and within any imposed permit/licence conditions

Mitigation: Action/control	Responsibility	Timeframe
Transportation of equipment and project components to site shall be in accordance with all relevant legislation as well as Eskom specifications. Permits for abnormal loads shall be applied for from the relevant authority, where required.	Contractor (or appointed transportation contractor)	Pre-construction
Strategic positioning of entry and exit points shall be undertaken to ensure as little effect as possible on the traffic.	Contractor(orappointedransportationtransportationcontractor)	Pre-construction
Planning of access routes to the site for construction purposes shall be done in conjunction between the Contractor, Eskom and the landowner. All agreements reached should be documented and no verbal agreements should be made. The Contractor shall appropriately mark all access roads. Roads not to be used shall be marked with a "NO ENTRY" sign.	Contractor (or appointed transportation contractor)	Pre-construction
Signage shall be established at appropriate points warning of turning traffic and the construction site (all	Contractor	Duration of contract

Mitigation: Action/control	Responsibility	Timeframe
signage to be in accordance with prescribed standards).	. ,	
Existing access roads shall be used as far as possible. Access roads to and from the construction site should be kept to a minimum.	Contractor	Duration of contract
Where new access roads are constructed, this must be done according to design and contract specifications. Drainage channels shall be suitably designed to ensure erosion does not occur, especially at the outflow points. The creation of additional access roads especially on private properties should be limited.	Contractor	Duration of contract
Access roads and entrances to the actual construction sites should be carefully planned to limit any intrusion impacts, noise and dust pollution, as well as to limit any risks of accidents	Contractor	Duration of contract
Construction vehicles' journeys should be planned and managed to limit or avoid travelling through the residential areas during peak times and intersections that are at capacity	Contractor	Duration of contract
Where necessary suitable measures shall be taken to rehabilitate damaged areas next to newly constructed roads.	Contractor	Duration of contract
Movement of vehicles on-site must be on approved and formalised access roads only, which shall be adequately maintained throughout construction.	Contractor	Duration of contract
The main routes to the site must be clearly signposted and printed delivery maps must be issued to all suppliers and Sub-Contractors.	Contractor	Duration of contract
No deviation from approved transportation routes shall be allowed, unless roads are closed for whatever reason outside the control of the contractor.	Contractor	Duration of contract
Appropriate dust suppression techniques shall be used to minimise dust emissions on gravel roads (water spraying).	Contractor	Duration of contract
Vehicle movements on local roads shall be limited to standard construction operating hours wherever possible to limit noise impacts and dust nuisance.	Contractor	Duration of contract
Times for arrival and departure of heavy vehicles shall be co-ordinated as far as possible in order to minimise congestion.	Contractor	Duration of contract
All hazardous substances shall be transported in accordance with the relevant legislation and regulations.	Contractor	Duration of contract
Appropriate maintenance of all vehicles shall be ensured.	Contractor	Duration of contract
All vehicles travelling on public roads shall adhere to	Contractor	Duration of

Mitigation: Action/control	Responsibility	Timeframe
the specified speed limits and all drivers shall be in possession of an appropriate valid driver's license.		contract
Landowners shall be informed timeously of the construction programme, duration, access requirements, and all interference with their daily activities	Contractor	Duration of contract
Access roads must be maintained for the duration of the construction phase in order to ensure that they are passable and that the potential for erosion is minimised.	Contractor	Duration of contract
Appropriate access gates shall be installed where required and fitted with locks. These shall be kept closed at all times,	Contractor	Installation: site establishment Maintenance: Duration of contract
Access roads and/or tracks used during construction which are not required for maintenance purposes or for use by the landowner shall be closed and appropriately rehabilitated.	Contractor	Completion of construction
The contractors should consult with the relevant officials and key stakeholders regarding the traffic schedule, routes, diversions, road closures and so forth.	Contractor	Duration of contract

Performance Indicator	 » Gravel access roads maintained in passable condition with no erosion occurring » Upon completion of construction, all private roads are left in at least the original condition » No traffic incidents involving Eskom personnel or appointed contractors » No complaints resulting from traffic congestion, delays or driver negligence associated with construction of the power lines and/or substation
Monitoring	 Pre-construction photographic record of existing access roads to be used for construction purposes. Visual monitoring of the condition of access roads to ensure appropriate maintenance thereof. Visual monitoring of traffic control measures to ensure they are effective. Visual monitoring of dust produced by traffic movement. A complaints register shall be maintained, in which any complaints from the community will be logged. Complaints will be investigated and, if appropriate, acted upon. An incident reporting system shall be used to record non-conformances to the EMP.

OBJECTIVE: Minimisation of visual impacts associated with construction

The construction phase of the proposed Verwoerdburg substation extension and the turn-in power lines will take approximately 12 months to complete. This is dependent on a number of external factors that may not always be controlled. During this time heavy vehicles, components, cranes, civils equipment and construction crews will frequent the area and may cause, at the very least, a visual nuisance to landowners and residents in the area as well as road users.

The site proposed for the Verwoerdburg substation extension is part of the existing substation, and is not located adjacent to any sensitive visual receptors that may experience nighttime visual impacts in the form of glare or light trespass, however, careful planning and sensitive placement of security and operational light fixtures for the substation, designed to contain rather than spread the light is imperative.

Project	List of project components affecting the objective:
component/s	 » Access road » Transmission power lines » substation
Potential Impact	 Temporary visual intrusion The potential scarring of the landscape due to the creation of new access roads/tracks or the unnecessary removal of vegetation causing the increased visual exposure of the substation to sensitive visual receptors The potential scarring of the landscape due to the creation of cleared cut-lines and new roads/tracks, especially where the servitudes traverse elevated topographical features with natural vegetation.
Activity/risk source	 Transportation of substation and power line components to the site Construction activities on-site at the substation and along power line servitudes
Mitigation: Target/Objective	» Minimal disturbance to vegetation cover in close vicinity to the proposed substation site.

Mitigation: Action/control	Responsibility	Timeframe
Adopt responsible construction practices aimed at	Contractor	Construction
containing the construction activities to specifically		
demarcated areas thereby limiting the removal of		
natural and/or planted vegetation to the minimum.		
The general appearance of construction activities,	Contractor	Construction
construction equipment camps and lay-down areas		
shall be maintained by means of the timely removal		
of rubble and disused construction materials.		
Construction activities shall be restricted to daylight	Contractor	Construction

Mitigation: Action/control	Responsibility	Timeframe
hours (as far as possible) in order to negate or reduce the visual impacts associated with lighting. In the event that night-time construction activities are		
required to be undertaken, lighting shall be placed in such a manner as to limit impacts on the surrounding areas.		
Clearance of vegetation within the development footprint shall be minimised in order to minimise long-term visual disturbance, and rehabilitation efforts undertaken. Avoid the unnecessary removal of vegetation for the power line servitudes and limit access to the servitude along existing access roads.	Contractor	Duration of contract
Limit access to the substation site along existing access roads.	Contractor	Duration of contract
Ensure that proper planning is undertaken regarding the placement of lighting structures and that light fixtures only illuminate areas inside the substation site.	Contractor / Lighting engineer.	Duration of contract

Performance Indicator	» No complaints regarding visual intrusion associated with construction activities.
	 Vegetation cover that remains intact with no visible cut lines, access roads or erosion scarring in and around the power line servitudes. The effective containment of the light to the substation site.
Monitoring	 Monitoring of mitigation measures during construction to minimise visual impacts on surrounding communities. The monitoring of vegetation clearing during the construction and operational phases of the project. An incident reporting system shall be used to record non-conformances to the EMP

OBJECTIVE: Appropriate handling and management of waste

The construction of the substation and power lines will involve the generation of various wastes. In order to manage the wastes effectively, guidelines for the assessment, classification and management of wastes, along with industry principles for minimising construction wastes must be implemented.

The main wastes expected to be generated by the construction of the Mokopane Integration Project will include:

» general solid waste

- » hazardous waste
- » liquid waste (including grey water and sewage)

Project	List of project components affecting the objective:
component/s	» power lines
	» substation
	» access roads
Potential Impact	» Inefficient use of resources resulting in excessive waste generation
	» Litter or contamination of the site or water through poor waste
	management practices
Activity/risk	» Construction wastes
source	» Hydrocarbon use and storage
	» Spoil material from excavation, earthworks and site preparation
Mitigation:	» To comply with waste management guidelines
Target/Objective	» To minimise production of waste
	» To ensure appropriate waste storage and disposal
	» To avoid environmental harm from waste disposal

Mitigation: Action/control	Responsibility	Timeframe
Construction contractors shall provide specific detailed waste management plans to deal with all waste streams.	Contractor	Pre-construction
Supply a wastewater management system that will comply with legal requirements and be acceptable to Eskom.	Contractor	Pre-construction
Supply waste collection bins at construction equipment and construction crew camps.	Contractor	Erection: during site establishment Maintenance: for duration of Contract within a particular area
Specific areas shall be designated on-site for the temporary management of various waste streams, i.e. general refuse, construction waste, and contaminated waste. Location of such areas must seek to minimise the potential for impact on the surrounding environment, including prevention of contaminated runoff, seepage and vermin control.	Contractor	Duration of contract
Hazardous and non-hazardous waste shall be separated at source. Separate waste collection bins must be provided for this purpose. These bins must be clearly marked and appropriately covered.	Contractor	Erection: during site establishment Maintenance: for duration of Contract within a particular area

Mitigation: Action/control	Responsibility	Timeframe
All solid waste collected shall be disposed of at a registered waste disposal site. A certificate of disposal shall be obtained and kept on file. The disposal of waste shall be in accordance with all relevant legislation. Under no circumstances may solid waste be burnt on site.	Contractor	Erection: during site establishment Maintenance: for duration of Contract within a particular area
Where possible, construction and general wastes on- site shall be reused or recycled. Bins and skips shall be available on-site for collection, separation and storage of waste streams (such as wood, metals, general refuse etc). A recycling plan shall be developed in accordance with the requirements of the National Waste Management Strategy and submitted for Eskom approval.	Contractor	Duration of contract
Disposal of waste will be in accordance with relevant legislative requirements, including the use of licensed contractors.	Contractor	Duration of contract
Where a registered waste site is not available close to the construction site, a method statement shall be provided with regard to waste management.	Contractor	Site establishment
Documentation (waste manifest) shall be maintained detailing the quantity, nature and fate of any regulated waste.	Contractor	Duration of contract
Regularly serviced chemical toilets facilities shall be used to ensure appropriate control of sewage.	Contractor	Duration of contract
An incident/complaints register shall be established and maintained on-site.	Contractor	Duration of contract
No waste may be buried or burnt on site under any circumstances.	Contractor	Duration of contract

Performance Indicator	 » No complaints received regarding waste on site or indiscriminate dumping » Internal site audits ensuring that waste segregation, recycling and reuse is occurring appropriately » Provision of all appropriate waste manifests for all waste streams
Monitoring	 » Observation and supervision of waste management practices throughout construction phase » Waste documentation completed ad maintained on site » A complaints register will be maintained, in which any complaints from the community will be logged. Complaints will be investigated and, if appropriate, acted upon » An incident reporting system will be used to record non-conformances to the EMP

OBJECTIVE: Ensure disciplined conduct of on-site contractors and workers

In order to minimise impacts on the surrounding environment, Contractors must be required to adopt a certain Code of Conduct and commit to restricting construction activities to areas within the development footprint. Contractors and their sub-contractors must be familiar with the conditions of the Environmental Authorisation (once issued), the EIA Report and this EMP, as well as the requirements of all relevant environmental legislation.

Project	List of project components affecting the objective:	
component/s	» power lines	
	» substation	
	» access roads	
Potential Impact	» Pollution/contamination of the environment	
	» Disturbance to the environment	
Activity/risk	» Contractors are not aware of the requirements of the EMP, leading to	
source	unnecessary impacts on the surrounding environment	
	» Worker conflict	
Mitigation:	» To ensure appropriate management of actions by on-site personnel in	
Target/Objective	order to minimise impacts to the surrounding environment	

Mitigation: Action/control	Responsibility	Timeframe
The terms of this EMP and the Environmental Authorisation (once issued) will be included in all tender documentation and Contractors contracts.	Eskom	Tender process
Conditions stipulated by property owners in terms of the construction activities should be implemented and monitored by selected community representatives (e.g. councillors, farmers, members of Conservancies and ward committee members) and Eskom	Contractor (and sub- contractor/s)	Duration of contract
No personnel other than night watchmen and shift security will be permitted to remain on the site overnight.	Contractor (and sub- contractor/s)	Duration of contract
Contractors will use chemical toilets/ablution facilities situated at designated areas of the site; no abluting will be permitted outside the designated area. These facilities will be regularly serviced by appropriate contractors.	Contractor (and sub- contractor/s)	Duration of contract
Cooking/meals will take place in a designated area; no firewood or kindling may be gathered from the site or surrounds.	Contractor (and sub- contractor/s)	Duration of contract
All litter will be deposited in a clearly marked, closed, animal-proof disposal bin in the construction area;	Contractor (and sub- contractor/s)	Duration of contract

Mitigation: Action/control	Responsibility	Timeframe
particular attention needs to be paid to food waste.		
No one other than the ECO or personnel authorised by the ECO, will disturb flora or fauna outside of the demarcated construction area/s.	Contractor (and sub- contractor/s)	Duration of contract
Contractors, Eskom personnel and temporary employees should behave fittingly at all times (e.g. no littering, not cause damage to properties, no unauthorised entry of properties, etc)	Contractor (and sub- contractor/s)	Duration of contract
Workers should receive fines if they do not adhere to the conditions, rules and regulations.	Contractor (and sub- contractor/s)	Duration of contract
Members of the construction team should be easily identifiable	Contractor (and sub- contractor/s)	Duration of contract
Workers should be made aware of property owners' concerns regarding construction work on their properties so that they are familiar with the sensitive issues.	Contractor (and sub- contractor/s)	Duration of contract
Privacy of residents and property owners should be respected and the construction team should obtain permission to enter properties	Contractor (and sub- contractor/s)	Duration of contract
Animals disturbed during construction activities should not be harmed but should be allowed to move off to an undisturbed area of the site.	Contractor (and sub- contractor/s)	Duration of contract
Hunting of wild animals including setting up of snares should not be allowed	Contractor (and sub- contractor)	Duration of contract

Performance	 Compliance with specified conditions of Environmental Authorisation,
Indicator	EIA report and EMP No complaints regarding contractor behaviour or habits
Monitoring	 » Observation and supervision of Contractor practices throughout construction phase. » A complaints register will be maintained, in which any complaints from the community will be logged. Complaints will be investigated and, if appropriate, acted upon » An incident reporting system will be used to record non-conformances to the EMP

OBJECTIVE: To ensure all construction activities/practices/procedures are undertaken with the appropriate level of environmental awareness to minimise environmental risk, in line with the specifications of the EMP

The environmental specifications are required to be underpinned by a series of Method Statements, within which the Contractors and Service Providers are required to outline

how any identified environmental risks will practically be mitigated and managed for the duration of the contract. That is, the Contractor will be required to describe how specified requirements will be achieved through the submission of written Method Statements to the Site Manager (and ECO).

A Method Statement is defined as "a written submission by the Contractor in response to the environmental specification or a request by the Project Manager/Site Manager, setting out the plant, materials, labour and method the Contractor proposes using to conduct an activity, in such detail that the Project Manager/Site Manager is able to assess whether the Contractor's proposal is in accordance with the Specifications and/or will produce results in accordance with the Specifications". The Method Statement must cover applicable details with regard to:

- » Construction procedures
- » Materials and equipment to be used
- » Getting the equipment to and from site
- » How the equipment/material will be moved while on-site
- » How and where material will be stored
- » The containment (or action to be taken if containment is not possible) of leaks or spills of any liquid or material that may occur
- » Timing and location of activities
- » Compliance/non-compliance with the Specifications, and
- » Any other information deemed necessary by the Project Manager/Site Manager.

The Contractor may not commence the activity covered by the Method Statement until it has been approved, except in the case of emergency activities and then only with the consent of the Site Manager. Approval of the Method Statement will not absolve the Contractor from their obligations or responsibilities in terms of their contract.

MANAGEMENT PLAN FOR THE TSHWANE STRENGTHENING PROJECT:REHABILITATION OF DISTURBED AREASCHAPTER 6

6.1. Overall Goal for the Rehabilitation of Disturbed Areas

Overall Goal for the Rehabilitation of Disturbed Areas: Undertake the rehabilitation measures in a way that ensures rehabilitation of disturbed areas following the execution of the works, such that residual environmental impacts are remediated or curtailed. In order to meet this goal, the following objective, actions and monitoring requirements are relevant:

OBJECTIVE: To ensure rehabilitation of disturbed areas following the execution of the works, such that residual environmental impacts are remediated or curtailed

Areas requiring rehabilitation will include all areas disturbed during the construction phase and that are not required for regular maintenance operations. The main areas requiring rehabilitation will be the construction equipment camps, laydown areas adjacent to the servitudes, the centre line of the power line servitudes cleared for stringing purposes, access roads not required for maintenance purposes, and disturbed areas around the substation.

Project	List of project components affecting the objective:	
component/s	 » Power line servitudes (including temporary access roads and laydown areas) » Substation site 	
Potential Impact	Environmental integrity of substation site and power line servitude undermined resulting in reduced visual aesthetics, erosion, compromised land capability and the requirement for on-going management intervention	
Activity/risk source	 Temporary laydown areas alongside power line servitudes and substation site Temporary access roads/tracks Other disturbed areas/footprints 	
Mitigation: Target/Objective	 To ensure and encourage site rehabilitation of disturbed areas To ensure that the site is appropriately rehabilitated following the execution of the works, such that residual environmental impacts (including erosion) are remediated or curtailed 	

Mitigation: Action/control	Responsibility	Timeframe
A site rehabilitation programme shall be formulated	Contractor in	Duration of
following the specialist walk-though survey, and must	consultation with	contract

TSHWANE STRENGTHENING PROJECT PHASE 1 (APOLLO-VERWOERDBURG), GAUTENG PROVINCE: Draft Environmental Management Plan

Mitigation: Action/control	Responsibility	Timeframe
be implemented as soon as possible after construction is completed in an area.	Specialist	
Implement an alien plant monitoring and control programme at the substation site and within the power line servitude.	ECO, contractor	Construction, operational phases
Ensure immediate surface restoration and re-sloping in order to prevent erosion, taking cognisance of local contours and landscaping.	ECO, contractor	Construction phase
Use only local indigenous species in the rehabilitation/ re-vegetation process.	ECO, contractor	Rehabilitation phase
All temporary facilities, equipment and waste materials shall be removed from site.	Contractor	Following execution of the works
Compacted areas that are no longer needed post- construction (e.g. laydown areas, and the crane tracks) shall be ripped and scarified.	Contractor in consultation with rehabilitation specialist	Following completion of construction activities in an area
Necessary drainage works and anti-erosion measures shall be installed, where required, to minimise loss of topsoil and control erosion.	Contractor	Following completion of construction activities in an area
Stockpiled topsoil shall be replaced in disturbed areas where rehabilitation is to be undertaken as a layer of appropriate thickness.	Contractorinconsultationwithrehabilitationspecialist	Following completion of construction activities in an area
Disturbed areas shall be rehabilitated/re-vegetated with appropriate natural vegetation and/or local seed mix in the appropriate season.	Contractor in consultation with rehabilitation specialist	Following completion of construction activities in an area

Performance Indicator	 Monitoring of all construction areas, including construction equipment camps and working areas, cleared of equipment and temporary
	facilities » Topsoil replaced on all areas and stabilised
	 Disturbed areas rehabilitated and acceptable plant cover achieved on rehabilitated sites
	 » No alien/invasive species colonising disturbed areas » Closed site free of erosion and alien invasive plants
Monitoring	 On-going inspection of rehabilitated areas in order to determine effectiveness of rehabilitation measures implemented On-going alien plant monitoring and removal should be undertaken on

an annual basis

MANAGEMENT PLAN FOR THE TSHWANE STRENGTHENING PROJECT: OPERATION AND MAINTENANCE CHAPTER 7

7.1. Overall Goal for Operation

Overall Goal for Operation: To ensure that the operation and maintenance of the Tshwane Strengthening Project Phase 1 does not have unforeseen impacts on the environment and to ensure that all impacts are monitored and the necessary corrective action taken in all cases. In order to address this goal, it is necessary to operate the Tshwane Strengthening Project Phase 1 (Apollo-Verwoerdburg) in a way that:

- » Ensures that operation activities are properly managed in respect of environmental aspects and impacts.
- » Enables operation and maintenance activities to be undertaken without significant disruption to other land uses in the area, in particular with regard to traffic and road use, and effects on local residents.
- » Minimises impacts on birds and other fauna in the area.

7.2. Roles and Responsibilities for Operation and Maintenance

7.2.1. Eskom Environmental Advisor

Responsibilities include:

- » To implement and integrate environmental management systems by ensuring compliance to ISO 14000 and monitoring performance
- » Report environmental incidents
- » Provides environmental training
- » Ensures compliance to legislations and other legally binding documents

7.3. Objectives for Operation and Maintenance

In order to meet the goal for operation and maintenance, the following objectives have been identified, together with necessary actions and monitoring requirements.

OBJECTIVE: Protection of avifauna

Bird interactions with the power lines can be anticipated during the operation phase of the power lines. These are, however, well researched in the South African context (through the EWT and Eskom partnership). The main impacts expected are as a result of collisions with the earth-wire and disturbance of bird species in the area.

As a result of long-term monitoring, Eskom are in a position to make use of 'birdfriendly' towers and conductor configurations for their power lines. Exact spans requiring marking and towers requiring bird guards shall be determined by a suitably qualified specialist during an avifaunal walk-through survey to be conducted as part of the site-specific EMP phase.

Electrocutions of certain bird species within the substation during its operation, could potentially have a negative impact on a variety of bird species, particularly those species that regularly utilise the electrical infrastructure within the substation yard on which to breed and nest (e.g. crows, herons, sparrows, owls and geese). However, the more sensitive eagle species recorded in the area do not utilise substation yards extensively and therefore the significance of the impact is considered to be negligible.

A number of mechanisms exist through which birds are able to cause electrical faults. These include:

- » Bird streamer induced faulting, whereby the fault is caused by the bird releasing a "streamer" of faeces which can constitute an air gap intrusion between the conductor and the earthed structure.
- » Bird pollution, whereby a flashover occurs when an insulator string gets coated with pollutant, which compromises the insulation properties of the string.
- » Bird nests, which may cause faults through nest material protruding and constituting an air gap intrusion

Project	List of project components affecting the objective:
component/s	» power lines
	» substation extension
Potential Impact	» Loss of birds as a result of collision with the power line earth wire
	» Electrocution in the proposed substation HV yard
	» Disturbance to bird species in the area as a result of maintenance
	activities
	» Impact of birds on quality of supply
Activity/risk	» Overhead power line
source	» Substation HV yard
Mitigation:	» More accurately determine the impact of the operating substation and
Target/Objective	power lines on priority bird species
	» To minimise the number of bird collisions on the power line
	» To minimise the amount of natural habitat destroyed during
	construction of this power line
	» To minimise the number of electrical faults caused by birds

Mitigation: Action/control	Responsibility	Timeframe	
Suitable anti-collision marking devices should be fitted on earth wires of high risk sections of line identified during avifaunal walk down.	Eskom / specialist	Should be fitted at construction as soon as line is strung. Relevant sections to be identified by EWT once line profiles are available	
Bird Guards should be fitted on all self-supporting type towers, as per Eskom Transmission guidelines (refer to Appendix B)	Eskom / specialist / construction teams.	Should be fitted at construction. Relevant towers should be identified by EWT once line profiles are available	
Construction teams should take care in all sensitive areas (i.e. wetlands, streams and grassland) not to impact any more on natural habitat than is absolutely necessary. Vehicle and machinery access to these areas should be strictly controlled.	Eskom/ Construction Teams	Duration of contract	

Performance Indicator	» » »	No bird collisions on the power line once built. No undue destruction or alteration of natural habitat. No bird related faulting on line once built.
Monitoring	» » »	Eskom's standard line patrols will detect any bird collisions that occur. Landowners are also likely to detect and report any collisions that occur This will be checked regularly during construction by the ECO Eskom's standard line performance monitoring will detect whether any bird related faulting occurs on this power line once operational.

OBJECTIVE: Protection of vegetation and faunal habitats

Indirect impacts on vegetation and habitats during operation and maintenance activities could result from maintenance activities and the movement of people and vehicles on site.

Project	List of project components affecting the objective:	
component/s	» Power line servitudes and associated access roads	
	» Substation and access to substation	
Potential Impact	» Disturbance to or loss of vegetation and/or habitats	
Activity/risk	» Movement of employee and visitor vehicles within and around site	
source		
Mitigation:	» To minimise impacts on flora and faunal habitats	
Target/Objective	» To ensure and encourage plant regrowth in areas of post-construction	
	rehabilitation	

Mitigation: Action/control	Responsibility	Timeframe
Vehicle movements shall be restricted to designated roadways	Eskom	Operation
Remove invasive and alien vegetation, particularly in vicinity of riparian zones where alien and invasive trees are known to occur.	Eskom, Contractor	Operation
Prevent impacts on any surface water as a result of hazardous materials, contamination, unnecessary crossing by vehicles or personnel, extraction, drinking or other human uses, construction and maintenance activities	Eskom, Contractor	Operation
No new roads shall be created	Eskom	Operation
Existing roads shall be maintained to ensure limited erosion and impact on areas adjacent to roadways.	Eskom	Operation
Duringmaintenanceactivities,unnecessarydisturbancetohabitatsshallbestrictlycontrolled.Avoidinganysensitivehabitatswithmaintenancevehiclesmustbeensured.	Contractor in consultation with Specialist	Duration of contract
An on-going alien plant eradication programme shall be implemented, where necessary.	Eskom	Operation

Performance	»	No further disturbance to vegetation
Indicator	»	Continued improvement of rehabilitation efforts
Monitoring	» »	Observation of vegetation on-site by Site Manager Regular inspections to monitor plant regrowth/performance of rehabilitation efforts and weed infestation (6-12 monthly) compared to natural/undisturbed areas

OBJECTIVE: Appropriate handling and management of hazardous substances and waste at the substation site

The operation and maintenance of the substation and power lines will involve the generation of limited waste products. The main wastes expected to be generated by the operation and maintenance activities include:

- » general solid waste
- » hazardous waste
- » liquid waste

Project	List of project components affecting the objective:
component/s	» turn-in power lines
	» substation
Potential Impact	» Inefficient use of resources resulting in excessive waste generation
	» Litter or contamination of the site or water through poor waste
	management practices
Activity/risk	» Office and workshop facilities at the substation
source	» Transformers and switchgear - substation
	» Fuel and oil storage
Mitigation:	» To comply with waste management guidelines
Target/Objective	» To minimise production of waste
	» To ensure appropriate waste disposal
	» To avoid environmental harm from waste disposal

Mitigation: Action/control	Responsibility	Timeframe
Hazardous substances must be stored in sealed containers within a clearly demarcated designated area.	Eskom	Operation
Storage areas for hazardous substances must be appropriately sealed and bunded.	Eskom	Operation
All structures and/or components replaced during maintenance activities shall be appropriately disposed of at an appropriately licensed waste disposal site or sold to a recycling merchant for recycling.	Eskom	Operation
Care shall be taken to ensure that spillage of oils and other hazardous substances are limited during maintenance. Handling of these materials should take place within an appropriately sealed and bunded area. Should any accidental spillage take place, it shall be cleaned up according to specified standards regarding bioremediation.	Eskom	Operation and maintenance

Mitigation: Action/control	Responsibility	Timeframe
Waste handling, collection and disposal operations shall be managed and controlled by a waste management contractor.	Eskom/waste management contractor	Operation
Wastewater: Water from bunds and oily water from oil/water separator shall be removed by a licensed contractor.	Eskom/waste contractor	Operation
 Used oils and chemicals: » Appropriate disposal shall be arranged with a licensed facility in consultation with the administering authority. » Waste shall be stored and handled according to the relevant legislation and regulations. 	Eskom/waste management contractor	Operation
General waste shall be recycled where possible or disposed of at an appropriately licensed landfill.	Eskom/waste management contractor	Operation
Hazardous waste (including hydrocarbons) shall be stored and disposed of separately.	Eskom/waste management contractor	Operation
Disposal of waste shall be in accordance with relevant legislative requirements, including the use of licensed contractors.	Eskom	Operation

Performance Indicator	 » No complaints received regarding waste on site or indiscriminate dumping » Internal site audits identifying that waste segregation recycling and reuse is occurring appropriately » Provision of all appropriate waste manifests » No contamination of soil or water
Monitoring	 Waste collection must be monitored on a regular basis. Waste documentation must be completed and available for inspection on request An incidents/complaints register must be maintained, in which any complaints from the community must be logged. Complaints must be investigated and, if appropriate, acted upon Regular reports on exact quantities of all waste streams exiting the site must be compiled by the waste management contractor and monitored by the SHE Representative. All appropriate waste disposal certificates accompany the monthly reports.

OBJECTIVE: To ensure adequate regard is taken of landowner / stakeholder concerns and that these are appropriately addressed

Project	List of project components affecting the objective:
component/s	» Turn-in power lines
	» substation
Potential Impact	» Stakeholder concerns not addressed with regard to maintenance
Activity/risk	» Maintenance of substation
source	» Maintenance of transmission lines
Mitigation:	» To ensure adequate regard is taken of landowner / stakeholder
Target/Objective	concerns and that these are appropriately addressed

Mitigation: Action/control	Responsibility	Timeframe
Eskom maintenance personnel should be in possession of the required identification documents when undertaking maintenance work	Contractor	Duration of contract
Sound servitude management measures should be implemented. The implementation of the servitude management measures should be monitored on an ongoing basis.	Contractor	Duration of contract
Eskom personnel should not access private properties without prior notification of the property owners	Contractor	Duration of contract

Performance Indicator	»	Continued improvement of developer-landowner relations
Monitoring	»	The implementation of the servitude management measures should be monitored on an ongoing basis

MANAGEMENT PLAN FOR THE TSHWANE STRENGTHENING PROJECT: DECOMMISSIONING CHAPTER 8

At this point of the project planning process, the necessity for and timing of the decommissioning of the Tshwane Strengthening Project Phase 1 is not known. Therefore, only general principles for decommissioning are detailed below. These principles will be required to be re-visited and refined in the event of the decommissioning of the power lines and substation.

In order to minimise the extent of rehabilitation activities required during the decommissioning phase, Eskom shall ensure that constant effort is applied to rehabilitation activities throughout the construction, operation and maintenance phases of the project.

In decommissioning the power line and/or the substation, Eskom shall ensure that:

- » All sites not already vegetated are vegetated as soon as possible after operation ceases with species appropriate to the area.
- » All structures, foundations and sealed areas are demolished, removed and waste material disposed of at an appropriately licensed waste disposal site.
- » All access/service roads not required to be retained by landowners are closed and fully rehabilitated.
- » All disturbed areas are compacted, sloped and contoured to ensure drainage and runoff and to minimise the risk of erosion.
- » All rehabilitated areas are monitored for erosion.
- » Components of the power lines and/or substation are removed from the site and disposed of appropriately. Equipment that is to be reused must be stored on Eskom property and equipment to be disposed of must be done so according to the manufacturer's recommendations.

April 2010

CHAPTER 9

The EMP is a dynamic document, which must be updated when required. It is considered critical that this draft EMP be updated to include site-specific information and specifications following the final walk-through survey by specialists following the negotiation process and surveying of the power line. This will ensure that the construction and operation activities are planned and implemented taking sensitive environmental features into account.